# DUBAIHILLS ESTATE

GREN SQUARE

FLOOR PLANS

PARK RIDGE BY

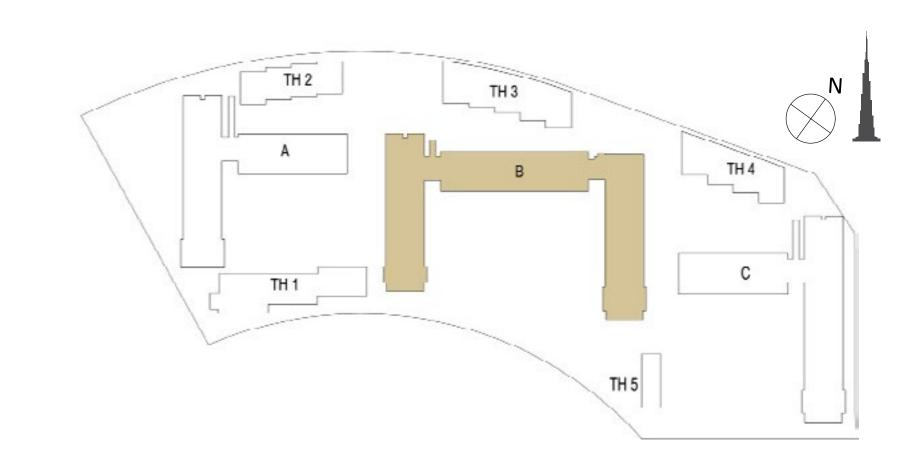
EMAAR




PARK RIDGE TOWER B

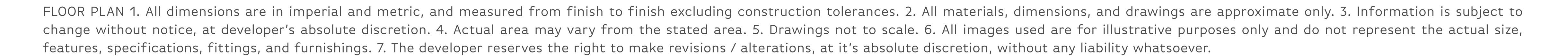
#### 1 BEDROOM APARTMENT 1A&B - TOWER B

15/51	UNIT NO	UNIT AREA		BALCONY AREA		TOTAL AREA	
LEVEL	ONIT NO	SQM	SQFT.	SQM.	SQFT.	SQM.	SQF
	G07	56.54	608.59	25.01	269.21	81.55	877.
	G08	56.88	612.25	26.15	281.48	83.03	893.
	G09	56.10	603.86	24.94	268.45	81.04	872.
	G10	56.41	607.19	24.15	259.95	80.56	867.
GROUND	G11	56.41	607.19	24.94	268.45	81.35	875.
	G12	56.41	607.19	25.22	271.47	81.63	878.
	G13	56.41	607.19	24.75	266.41	81.16	873.
	G14	56.41	607.19	24.61	264.90	81.02	872.
	G18	56.43	607.41	24.54	264.15	80.97	871.





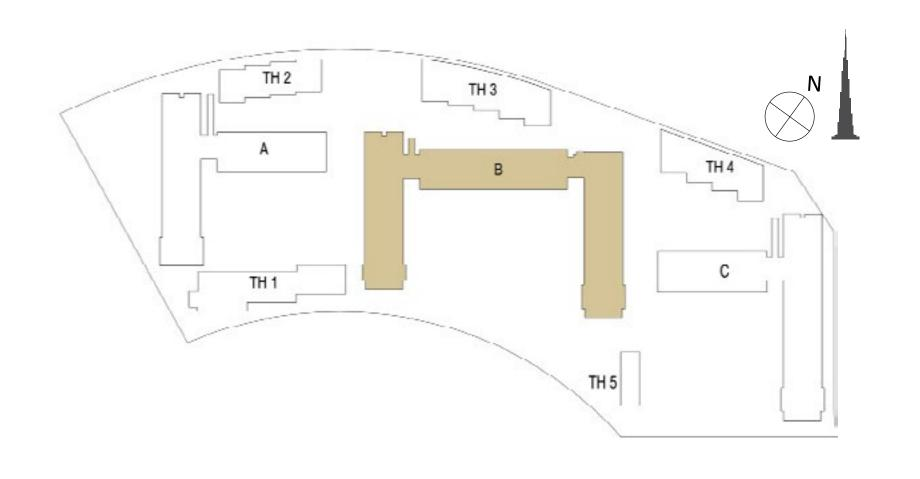






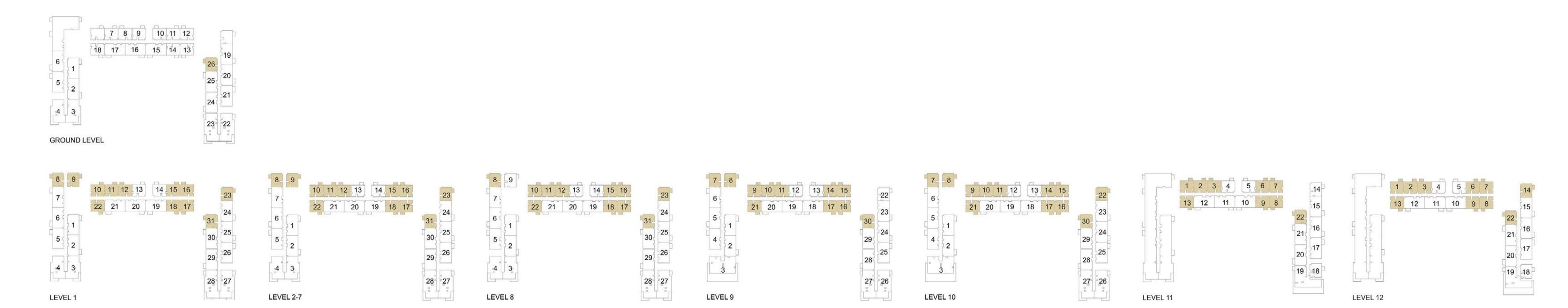
PARK RIDGE TOWER B

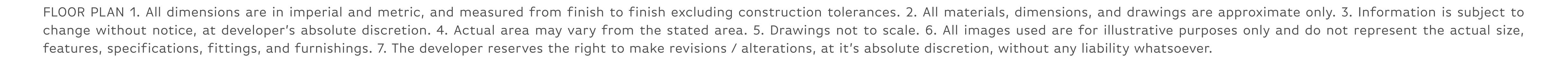
### 1 BEDROOM APARTMENT 1C - TOWER B



LEVEL	LINIT NO	UNIT	AREA	BALCON	NY AREA	TOTAL	LAREA
LEVEL	UNIT NO	SQM	SQFT.	SQM.	SQFT.	SQM.	SQFT.
			TOW	ER B			
GROUND	G26	56.31	606.12	25.40	273.40	81.71	879.52
	108	56.06	603.42	3.99	42.95	60.05	646.37
Ī	109	56.63	609.56	3.99	42.95	60.62	652.51
	110	56.16	604.50	3.99	42.95	60.15	647.45
	111	56.55	608.70	3.99	42.95	60.54	651.65
Ī	112	56.88	612.25	3.99	42.95	60.87	655.20
15/51 01	115	56.41	607.19	3.99	42.95	60.40	650.14
LEVEL 01	116	56.41	607.19	3.99	42.95	60.40	650.14
Ī	117	56.41	607.19	3.99	42.95	60.40	650.14
	118	56.41	607.19	3.99	42.95	60.40	650.14
	122	56.43	607.41	3.99	42.95	60.42	650.36
Ī	123	56.31	606.12	3.99	42.95	60.30	649.07
Ì	131	56.31	606.12	3.99	42.95	60.30	649.07
	208	56.06	603.42	3.99	42.95	60.05	646.37
-	209	56.63	609.56	3.99	42.95	60.62	652.51
	210	56.16	604.50	3.99	42.95	60.15	647.45
Ì	211	56.55	608.70	3.99	42.95	60.54	651.65
	212	56.88	612.25	3.99	42.95	60.87	655.20
. =	215	56.41	607.19	3.99	42.95	60.40	650.14
LEVEL 02-07	216	56.41	607.19	3.99	42.95	60.40	650.14
	217	56.41	607.19	3.99	42.95	60.40	650.14
	218	56.41	607.19	3.99	42.95	60.40	650.14
	222	56.43	607.41	3.99	42.95	60.42	650.36
	223	56.31	606.12	3.99	42.95	60.30	649.07
	231	56.31	606.12	3.99	42.95	60.30	649.07
	808	56.06	603.42	3.99	42.95	60.05	646.37
	810	56.16	604.50	3.99	42.95	60.15	647.45
	811	56.55	608.70	3.99	42.95	60.54	651.65
	812	56.88	612.25	3.99	42.95	60.87	655.20
	815	56.41	607.19	3.99	42.95	60.40	650.14
LEVEL 08	816	56.41	607.19	3.99	42.95	60.40	650.14
	817	56.41	607.19	3.99	42.95	60.40	650.14
	818	56.41	607.19	3.99	42.95	60.40	650.14
	822	56.43	607.41	3.99	42.95	60.42	650.36
	823	56.31	606.12	3.99	42.95	60.30	649.07
	831	56.31	606.12	3.99	42.95	60.30	649.07



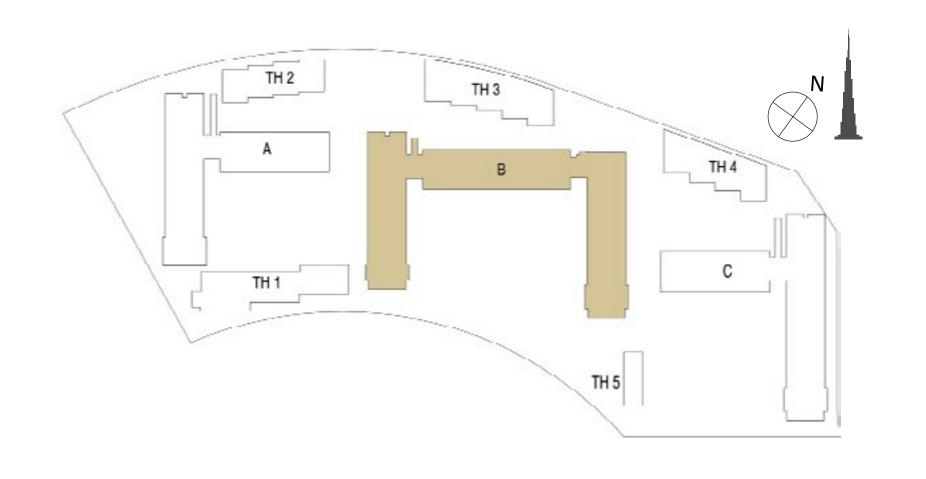






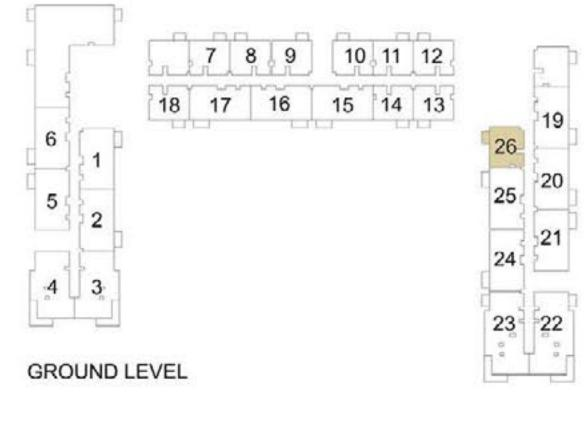
PARK RIDGE TOWER B

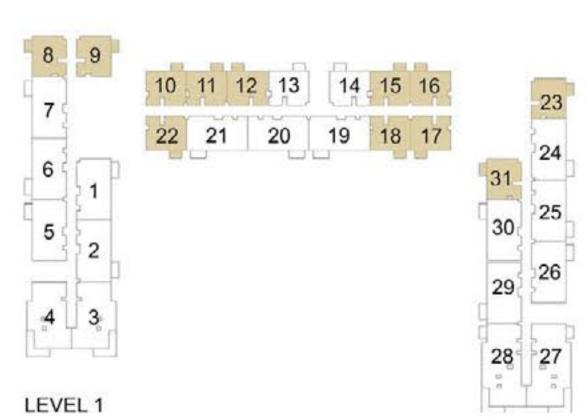
#### 1 BEDROOM APARTMENT 1C - TOWER B

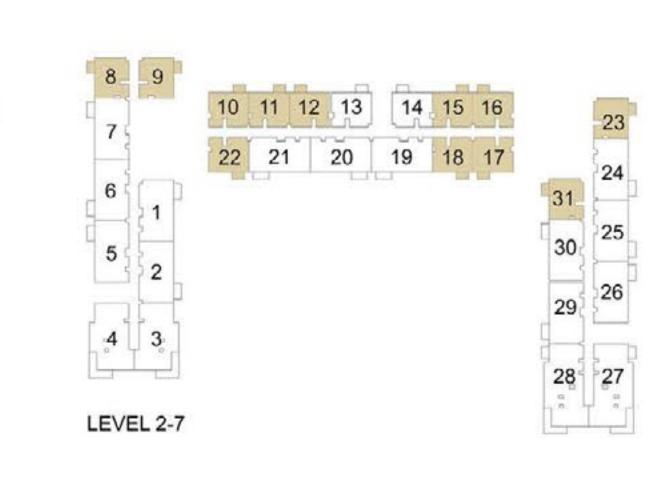


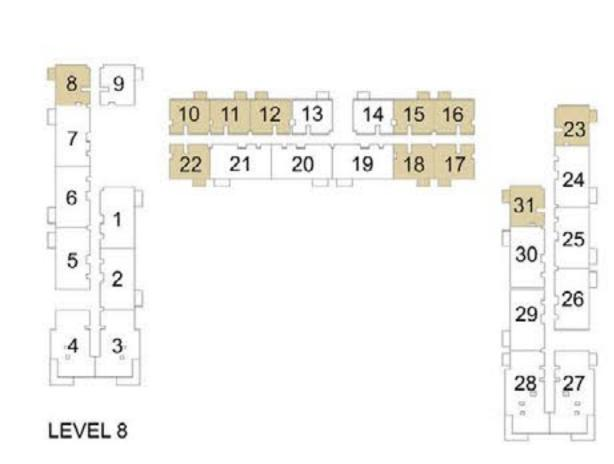
LEVE!	LIBUT NO	UNIT	AREA	BALCON	IY AREA	TOTAL	AREA
LEVEL	UNIT NO	SQM	SQFT.	SQM.	SQFT.	SQM.	SQFT.
	907	56.06	603.42	3.99	42.95	60.05	646.37
	908	56.63	609.56	3.99	42.95	60.62	652.51
	909	56.16	604.50	3.99	42.95	60.15	647.45
	910	56.55	608.70	3.99	42.95	60.54	651.65
	911	56.88	612.25	3.99	42.95	60.87	655.20
LEVEL 09	914	56.41	607.19	3.99	42.95	60.40	650.14
	915	56.41	607.19	3.99	42.95	60.40	650.14
	916	56.41	607.19	3.99	42.95	60.40	650.14
	917	56.41	607.19	3.99	42.95	60.40	650.14
	921	56.43	607.41	3.99	42.95	60.42	650.36
	930	56.31	606.12	3.99	42.95	60.30	649.07
	1007	56.06	603.42	3.99	42.95	60.05	646.37
	1008	56.63	609.56	3.99	42.95	60.62	652.51
	1009	56.16	604.50	3.99	42.95	60.15	647.45
	1010	56.55	608.70	3.99	42.95	60.54	651.65
	1011	56.88	612.25	3.99	42.95	60.87	655.20
151/51 40	1014	56.41	607.19	3.99	42.95	60.40	650.14
	1015	56.41	607.19	3.99	42.95	60.40	650.14
	1016	56.41	607.19	3.99	42.95	60.40	650.14
	1017	56.41	607.19	3.99	42.95	60.40	650.14
	1021	56.43	607.41	3.99	42.95	60.42	650.36
	1022	56.31	606.12	3.99	42.95	60.30	649.07
	1030	56.31	606.12	3.99	42.95	60.30	649.07
	1101	56.16	604.50	3.99	42.95	60.15	647.45
	1102	56.55	608.70	3.99	42.95	60.54	651.65
	1103	56.88	612.25	3.99	42.95	60.87	655.20
	1106	56.41	607.19	3.99	42.95	60.40	650.14
LEVEL 11	1107	56.41	607.19	3.99	42.95	60.40	650.14
	1108	56.41	607.19	3.99	42.95	60.40	650.14
	1109	56.41	607.19	3.99	42.95	60.40	650.14
	1113	56.43	607.41	3.99	42.95	60.42	650.36
	1122	56.31	606.12	3.99	42.95	60.30	649.07
	1201	56.16	604.50	3.99	42.95	60.15	647.45
	1202	56.55	608.70	3.99	42.95	60.54	651.65
	1203	56.88	612.25	3.99	42.95	60.87	655.20
	1206	56.41	607.19	3.99	42.95	60.40	650.14
	1207	56.41	607.19	3.99	42.95	60.40	650.14
LEVEL 12	1208	56.41	607.19	3.99	42.95	60.40	650.14
	1209	56.41	607.19	3.99	42.95	60.40	650.14
	1213	56.43	607.41	3.99	42.95	60.42	650.36
	1214	56.31	606.12	3.99	42.95	60.30	649.07
	1222	56.31	606.12	3.99	42.95	60.30	649.07

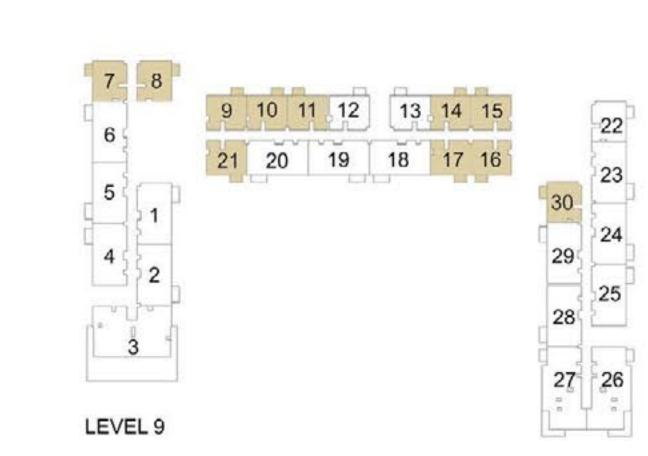


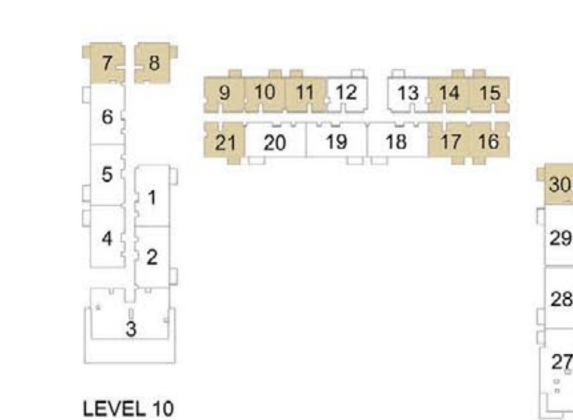


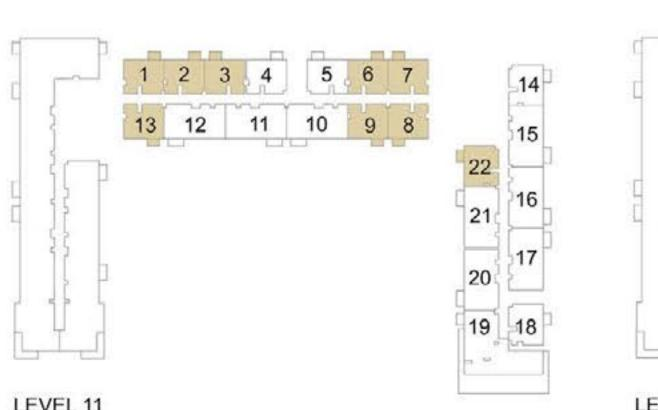


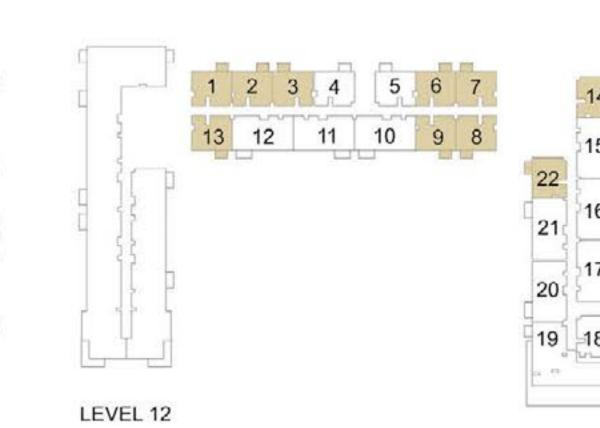


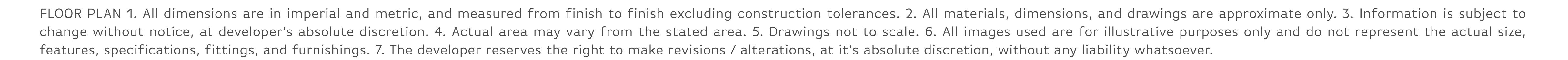








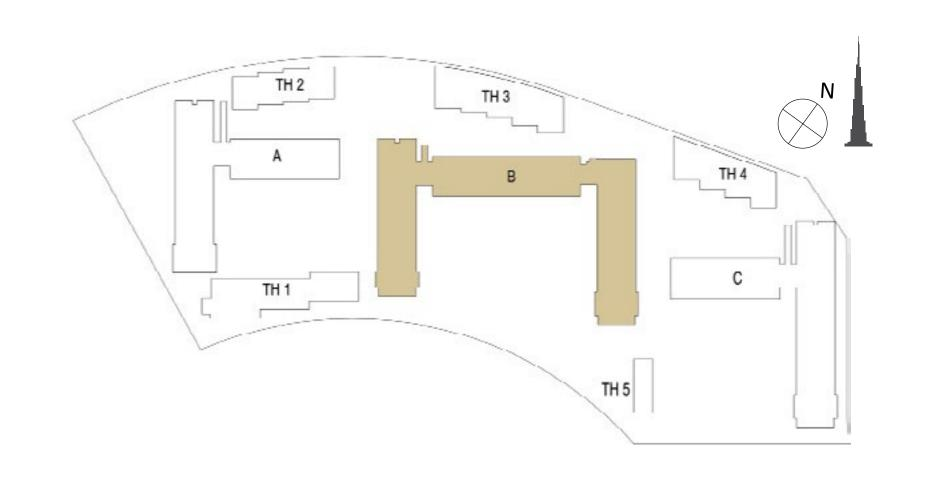






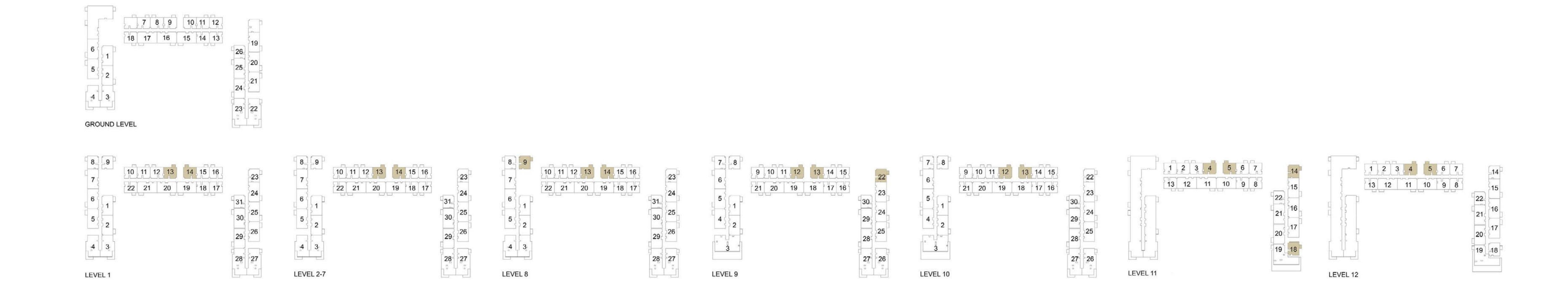
PARK RIDGE TOWER B

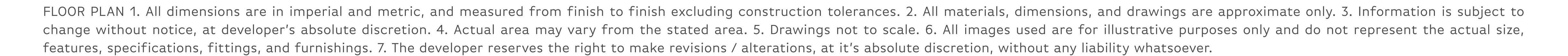
# 1 BEDROOM APARTMENT 1D - TOWER B



LEVEL	LINIT NO	UNIT	AREA	BALCON	NY AREA	TOTAL	AREA
LEVEL	UNIT NO	SQM	SQFT.	SQM.	SQFT.	SQM.	SQFT.
			TOW	/ER B			
LEVEL 01	113	56.10	603.86	3.99	42.95	60.09	646.81
LEVEL 01	114	56.41	607.19	3.99	42.95	60.40	650.14
EVEL 02-07	213	56.10	603.86	3.99	42.95	60.09	646.81
LEVEL UZ-U/F	214	56.41	607.19	3.99	42.95	60.40	650.14
	809	56.63	609.56	3.99	42.95	60.62	652.51
LEVEL 08	813	56.10	603.86	3.99	42.95	60.09	646.81
	814	56.41	607.19	3.99	42.95	60.40	650.14
	912	56.10	603.86	3.99	42.95	60.09	646.81
LEVEL 09	913	56.41	607.19	3.99	42.95	60.40	650.14
	922	56.31	606.12	3.99	42.95	60.30	649.07
LEVEL 10	1012	56.10	603.86	3.99	42.95	60.09	646.81
LEVEL 10	1013	56.41	607.19	3.99	42.95	60.40	650.14
	1104	56.10	603.86	3.99	42.95	60.09	646.81
LEVEL 11	1105	56.41	607.19	3.99	42.95	60.40	650.14
LEVEL 11	1114	56.31	606.12	3.99	42.95	60.30	649.07
	1118	57.04	613.97	3.82	41.12	60.86	655.09
LEVEL 12	1204	56.10	603.86	3.99	42.95	60.09	646.81
LEVEL 12	1205	56.41	607.19	3.99	42.95	60.40	650.14





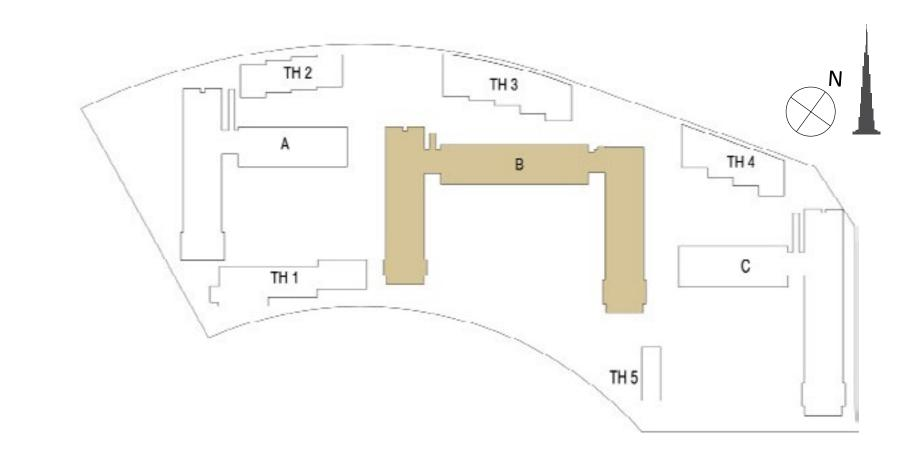




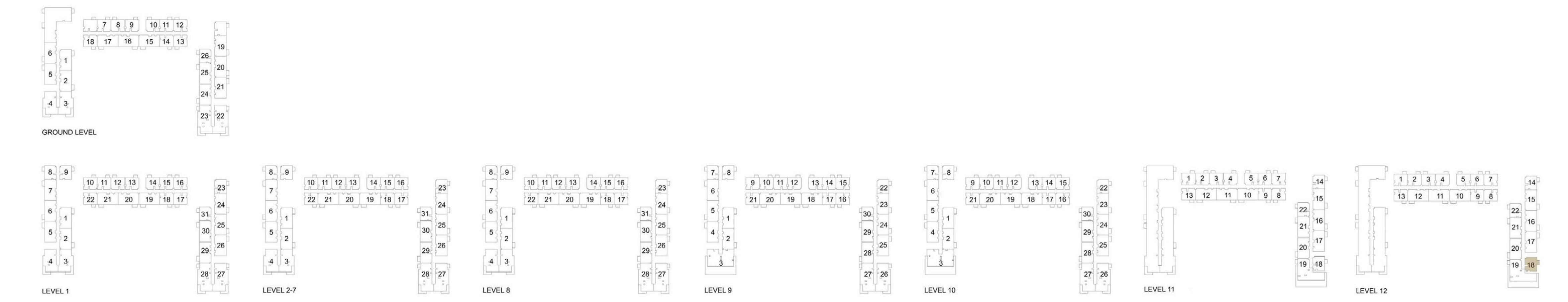
PARK RIDGE TOWER B


### 1 BEDROOM APARTMENT 1E - TOWER B

LEVEL	UNITALO		T AREA BALO		BALCONY AREA		TOTAL AREA	
	UNIT NO	SQM	SQFT.	SQM.	SQFT.	SQM.	SQFT.	
			TOW	ER B				
LEVEL 12	1218	57.04	613.97	2.92	31.43	59.96	645.40	







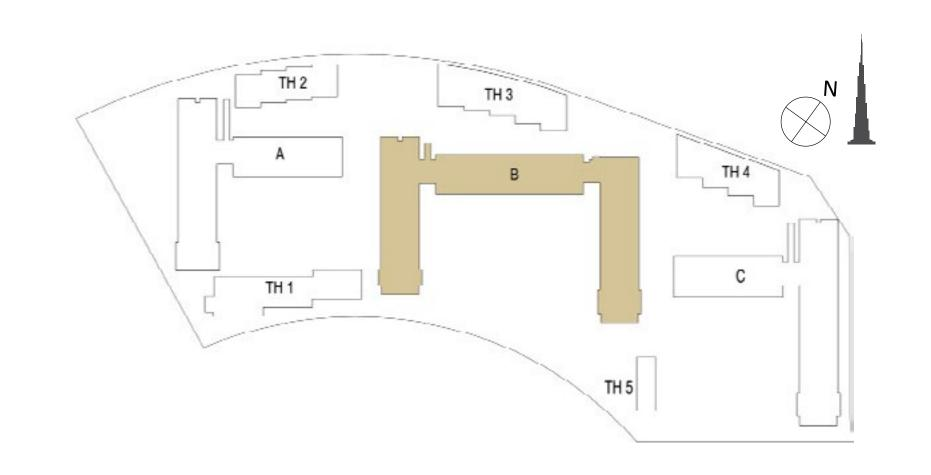


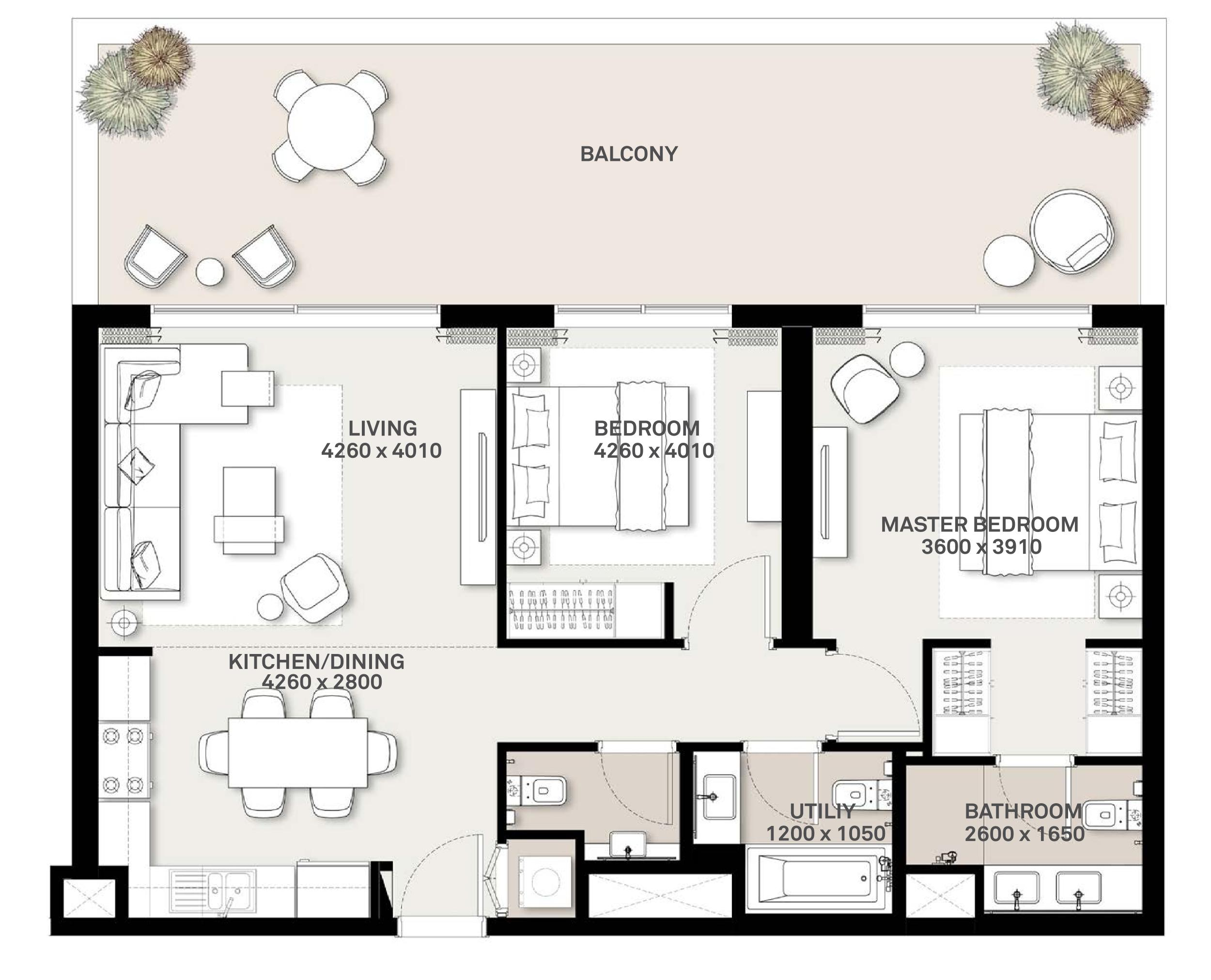


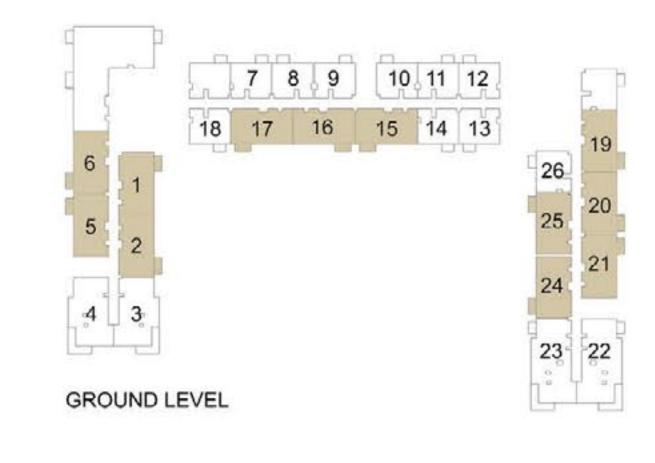
PARK RIDGE TOWER B

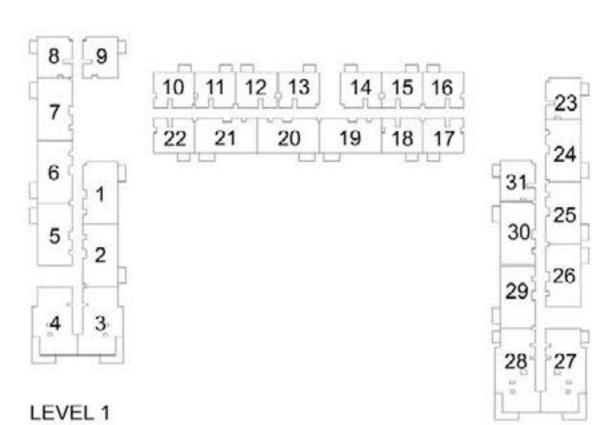
### 2 BEDROOM APARTMENT 2A - TOWER B

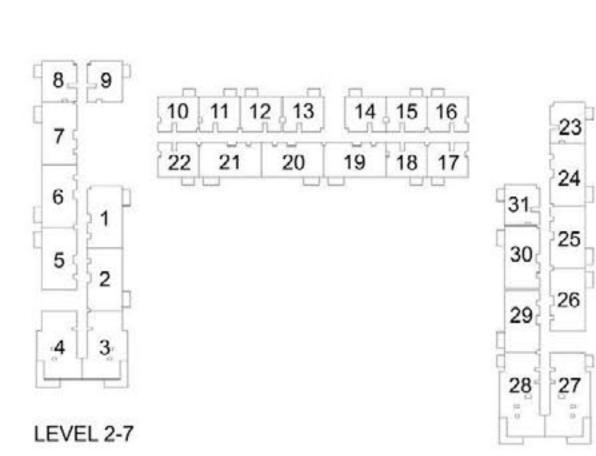
LEVEL	UNIT NO	UNIT	AREA	BALCON	NY AREA	TOTAL	AREA
LEVEL	UNIT NO	SQM	SQFT.	SQM.	SQFT.	SQM.	SQFT.
			TOW	/ER B			
	G01	87.62	943.13	40.23	433.03	127.85	1376.16
	G02	88.13	948.62	40.99	441.21	129.12	1389.83
	G05	87.77	944.75	39.80	428.40	127.57	1373.15
	G06	87.74	944.43	37.36	402.14	125.10	1346.57
	G15	87.44	941.20	37.06	398.91	124.50	1340.11
GROUND	G16	87.32	939.90	37.44	403.00	124.76	1342.90
	G17	87.70	943.99	37.56	404.29	125.26	1348.28
	G19	87.60	942.92	36.69	394.93	124.29	1337.85
	G20	87.35	940.23	37.07	399.02	124.42	1339.25
	G21	88.13	948.62	37.67	405.48	125.80	1354.10
	G24	87.22	938.83	39.22	422.16	126.44	1360.99
	G25	87.54	942.27	39.22	422.16	126.76	1364.43

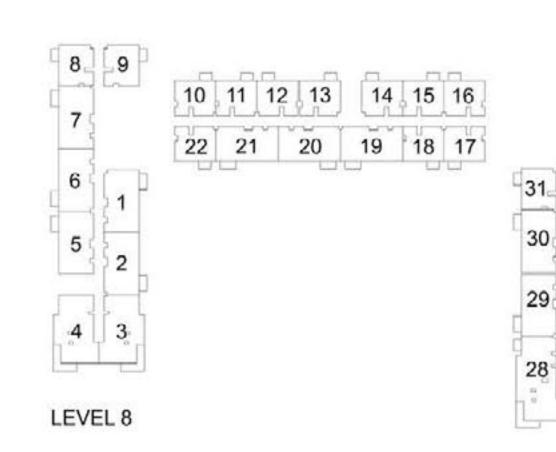


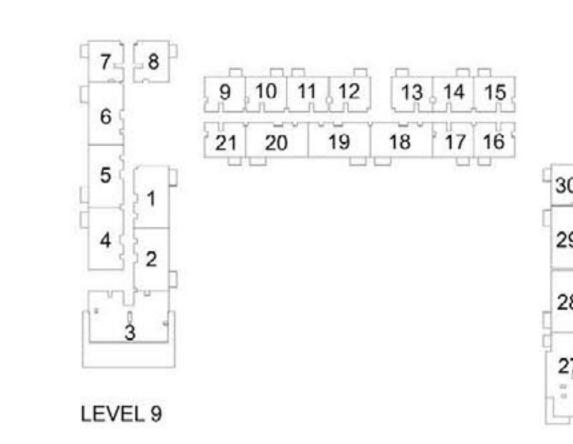


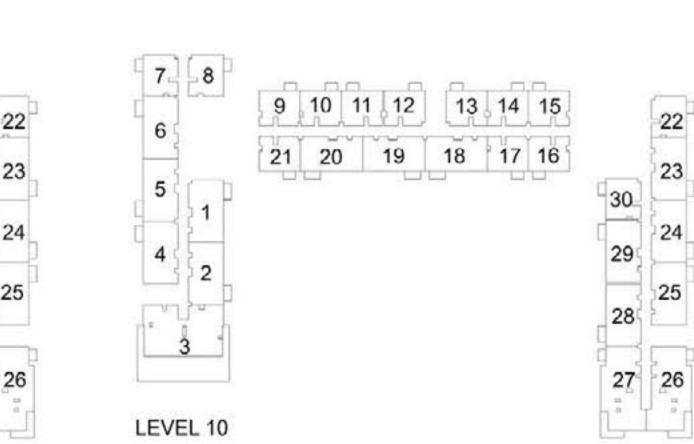


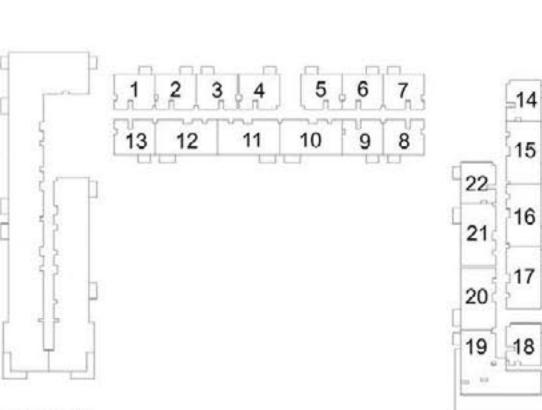


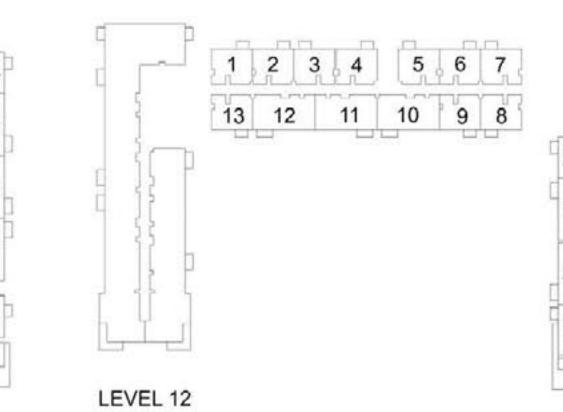


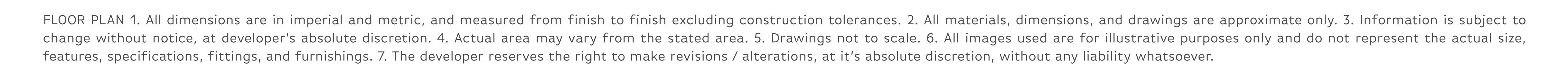










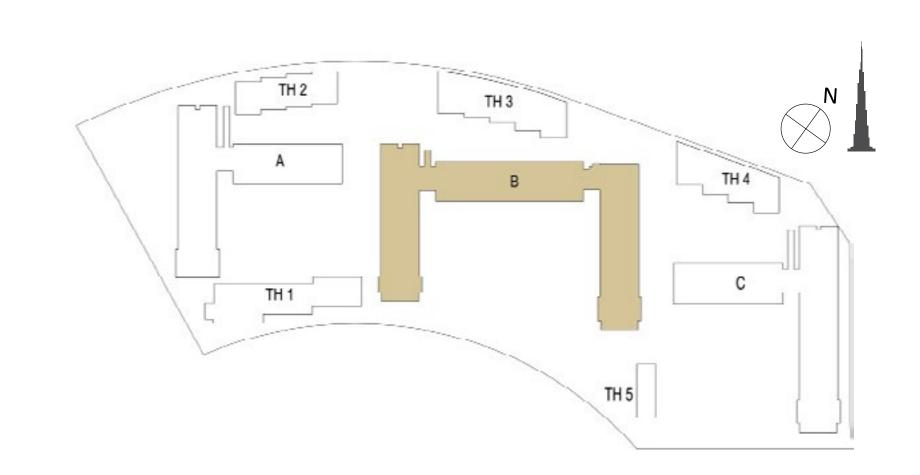


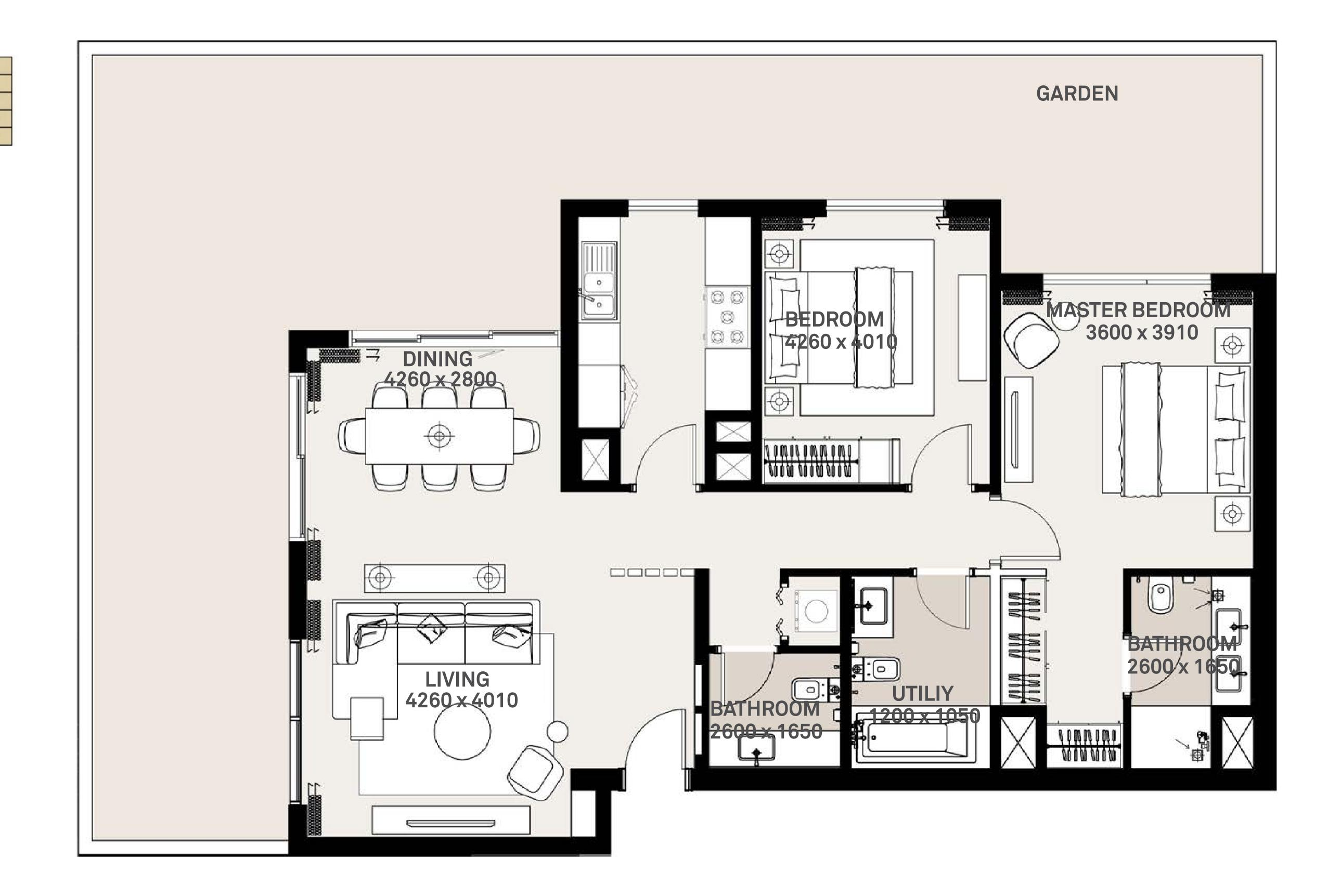


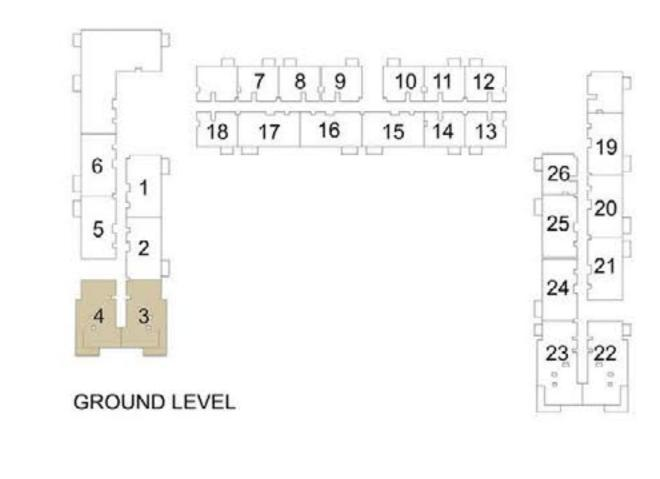
PARK RIDGE TOWER B

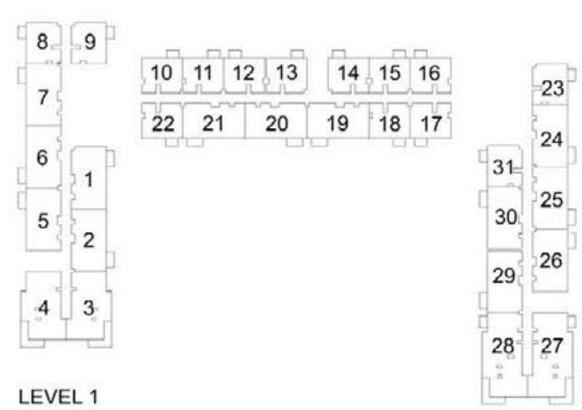
### 2 BEDROOM APARTMENT 2B - TOWER B

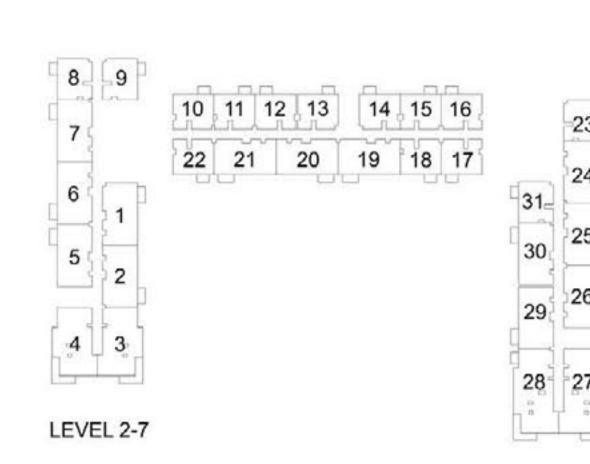
LEVEL	UNIT NO	UNIT AREA		BALCONY AREA		TOTAL AREA	
LEVEL	ONIT NO	SQM	SQFT.	SQM.	SQFT.	SQM.	SQFT.
			TOW	/ER B			
GROUND	G03	105.93	1140.22	74.16	798.25	180.09	1938.47
	G04	105.19	1132.26	71.09	765.21	176.28	1897.47

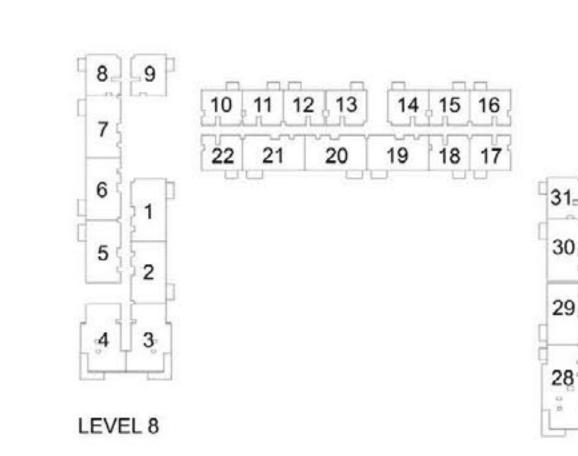


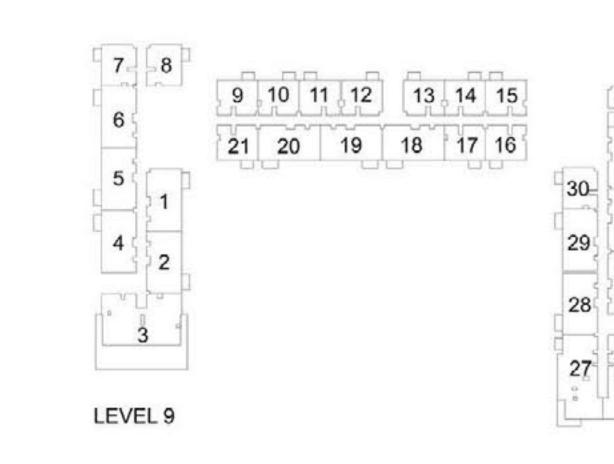


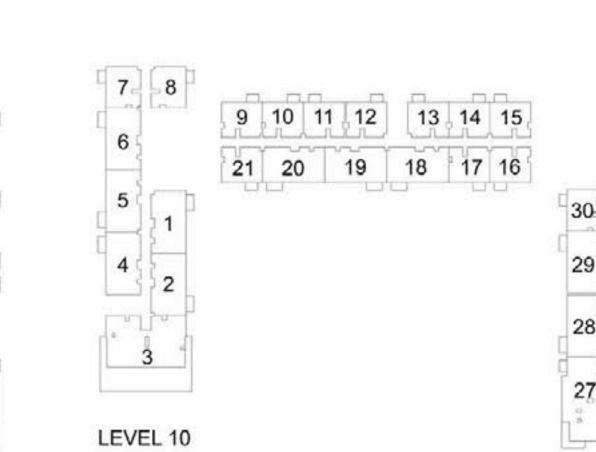


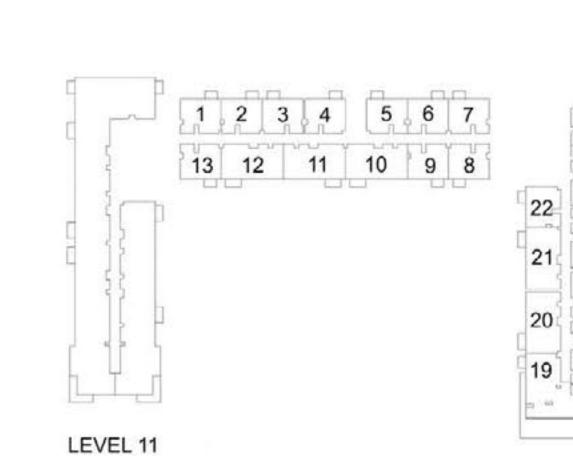


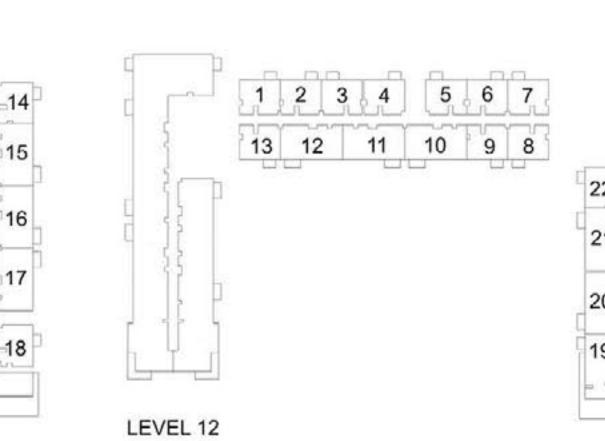










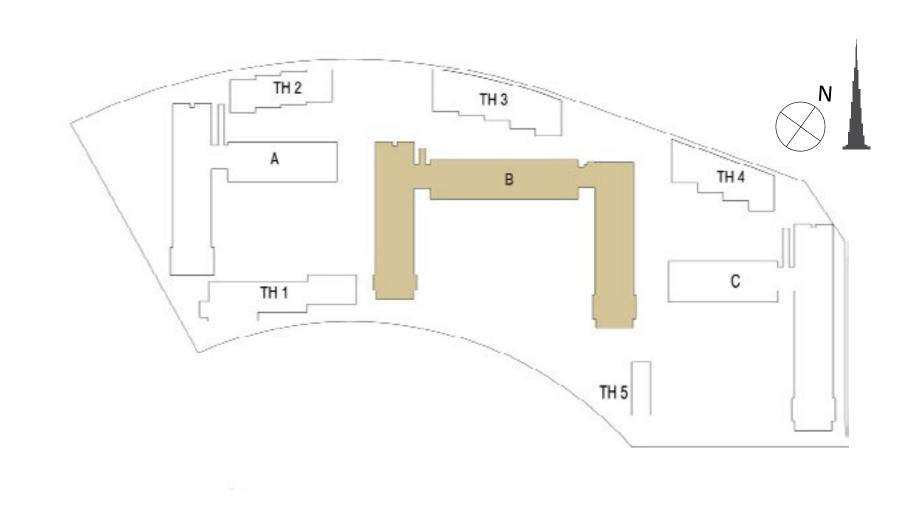




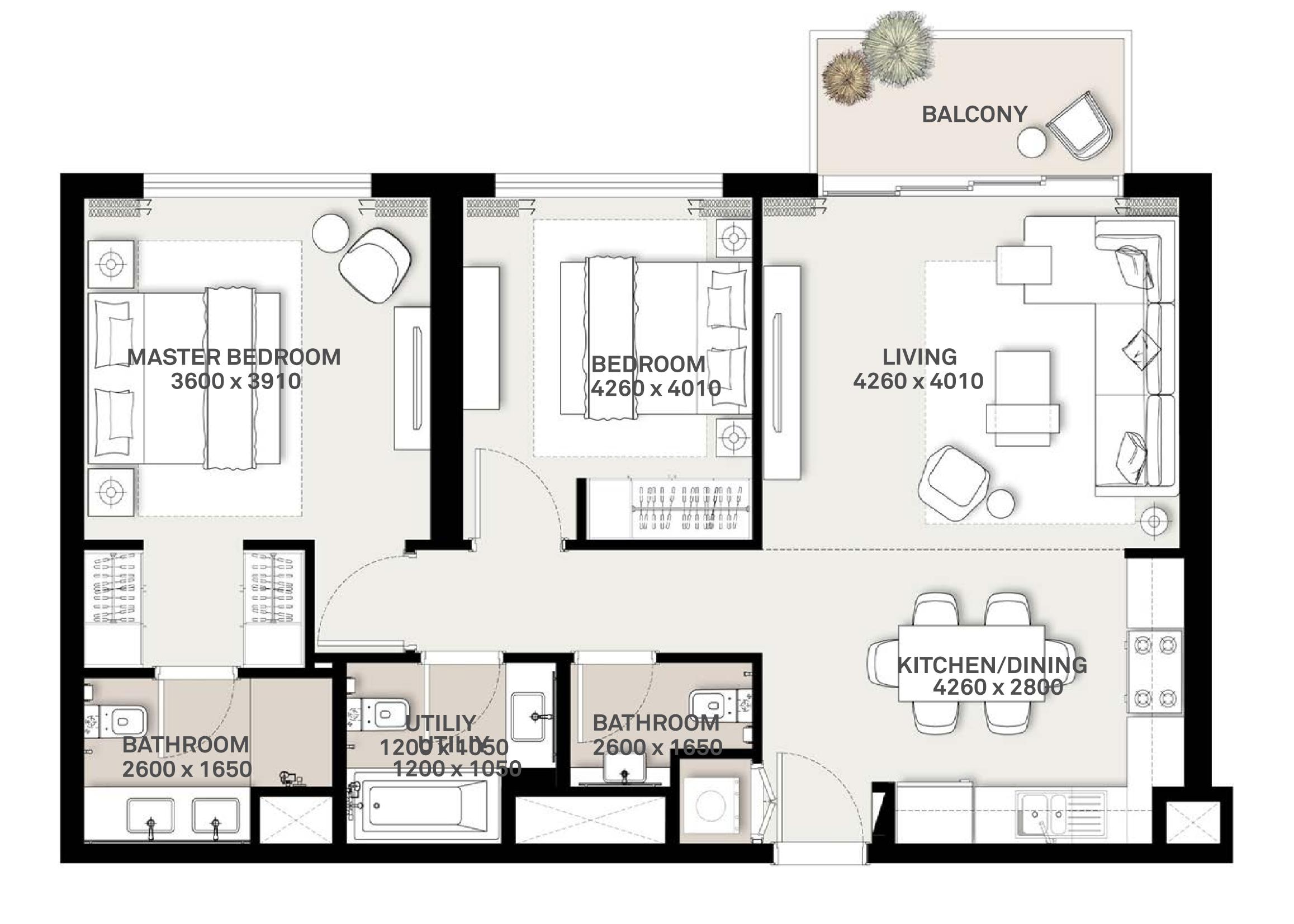



PARK RIDGE TOWER B

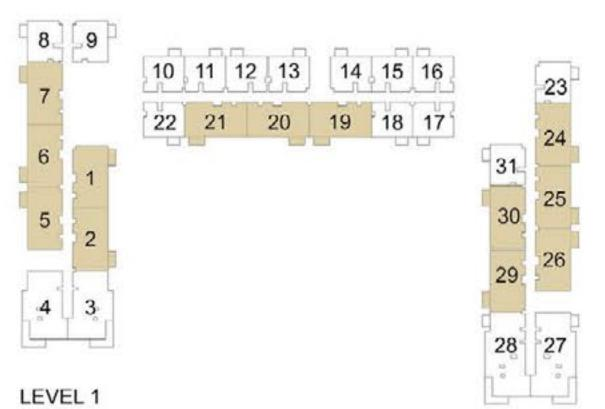
### 2 BEDROOM APARTMENT 2C - TOWER B

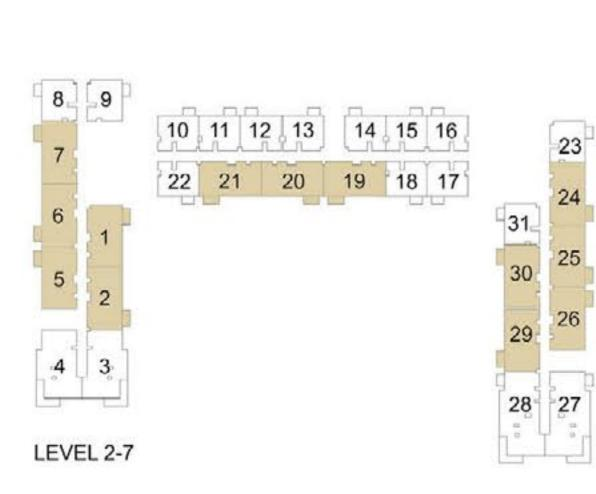


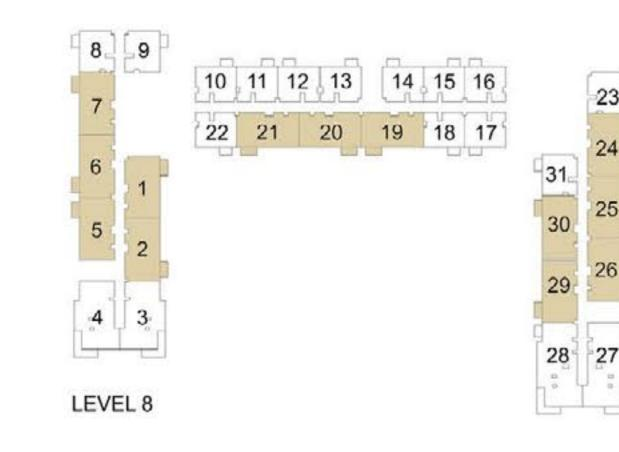
15)/51	LINUT NO	UNIT	AREA	BALCON	NY AREA	TOTA	LAREA
LEVEL	UNIT NO	SQM	SQFT.	SQM.	SQFT.	SQM.	SQFT.
GROUND			TOW	/ER B			
	101	87.62	943.13	5.18	55.76	92.80	998.89
	102	88.13	948.62	5.18	55.76	93.31	1004.38
	105	87.77	944.75	5.18	55.76	92.95	1000.51
	106	87.74	944.43	5.18	55.76	92.92	1000.19
	107	87.23	938.94	5.18	55.76	92.41	994.70
	119	87.44	941.20	5.18	55.76	92.62	996.96
LEVEL 01	120	87.32	939.90	5.18	55.76	92.50	995.66
	121	87.70	943.99	5.18	55.76	92.88	999.75
	124	87.60	942.92	5.18	55.76	92.78	998.68
	125	87.35	940.23	5.18	55.76	92.53	995.99
	126	88.13	948.62	5.18	55.76	93.31	1004.38
	129	87.22	938.83	5.18	55.76	92.40	994.59
	130	87.54	942.27	5.18	55.76	92.72	998.03
	201	87.62	943.13	5.18	55.76	92.80	998.89
	202	88.13	948.62	5.18	55.76	93.31	1004.38
	205	87.77	944.75	5.18	55.76	92.95	1000.51
1	206	87.74	944.43	5.18	55.76	92.92	1000.19
	207	87.23	938.94	5.18	55.76	92.41	994.70
	219	87.44	941.20	5.18	55.76	92.62	996.96
LEVEL 02-07	220	87.32	939.90	5.18	55.76	92.50	995.66
	221	87.70	943.99	5.18	55.76	92.88	999.75
	224	87.60	942.92	5.18	55.76	92.78	998.68
	225	87.35	940.23	5.18	55.76	92.53	995.99
	226	88.13	948.62	5.18	55.76	93.31	1004.38
	229	87.22	938.83	5.18	55.76	92.40	994.59
	230	87.54	942.27	5.18	55.76	92.72	998.03
	801	87.62	943.13	5.18	55.76	92.80	998.89
	802	88.13	948.62	5.18	55.76	93.31	1004.38
İ	805	87.77	944.75	5.18	55.76	92.95	1000.51
	806	87.74	944.43	5.18	55.76	92.92	1000.19
	807	87.23	938.94	5.18	55.76	92.41	994.70
İ	819	87.44	941.20	5.18	55.76	92.62	996.96
LEVEL 08	820	87.32	939.90	5.18	55.76	92.50	995.66
	821	87.70	943.99	5.18	55.76	92.88	999.75
	824	87.60	942.92	5.18	55.76	92.78	998.68
	825	87.35	940.23	5.18	55.76	92.53	995.99
	826	88.13	948.62	5.18	55.76	93.31	1004.38
	829	87.22	938.83	5.18	55.76	92.40	994.59
	830	87.54	942.27	5.18	55.76	92.72	998.03

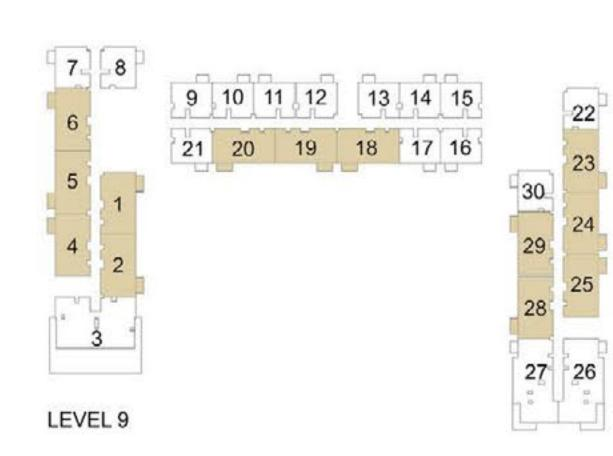


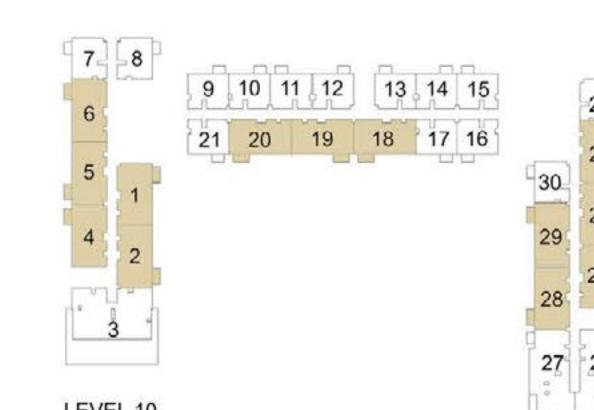


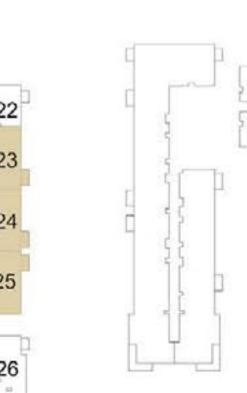




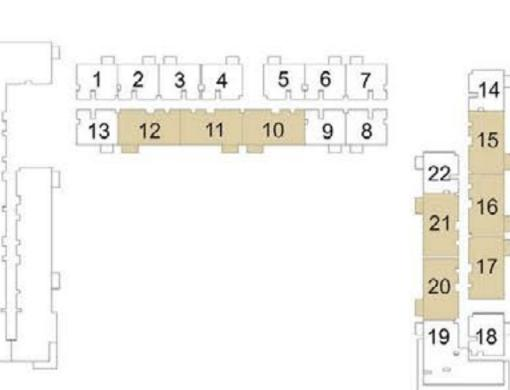


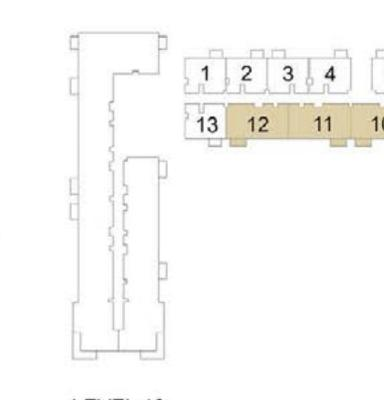


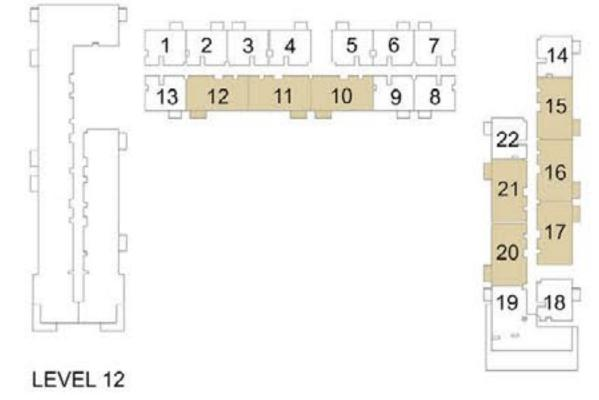


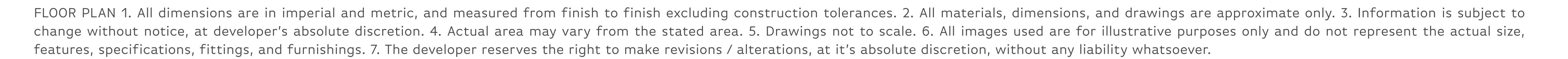


LEVEL 11





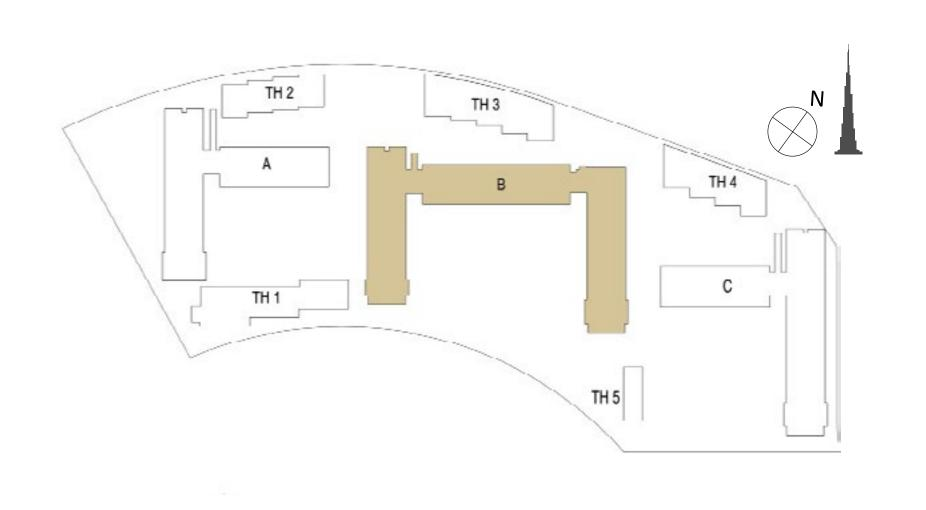




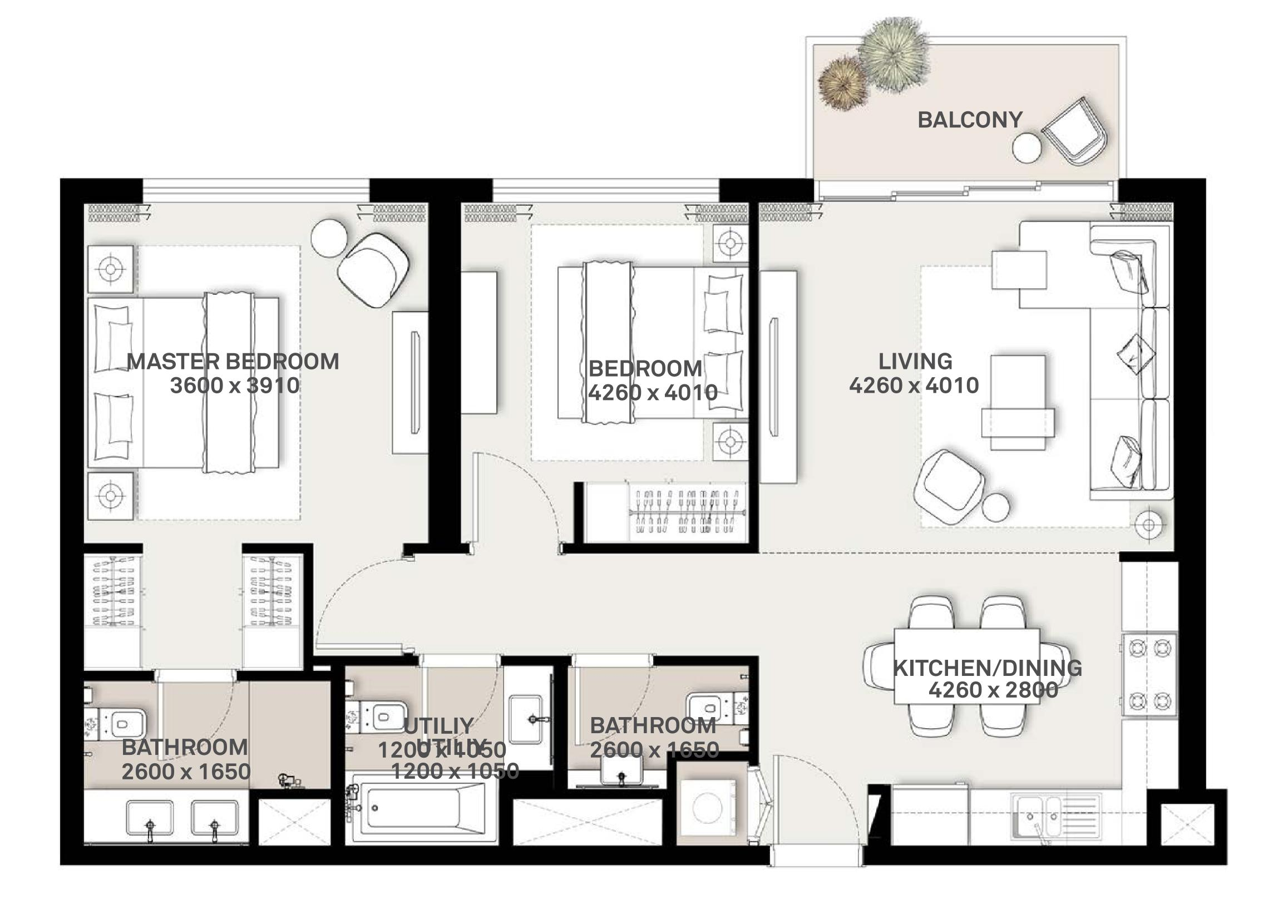


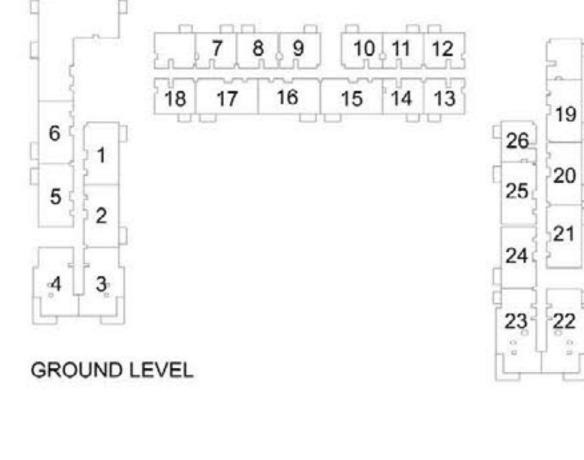
PARK RIDGE TOWER B

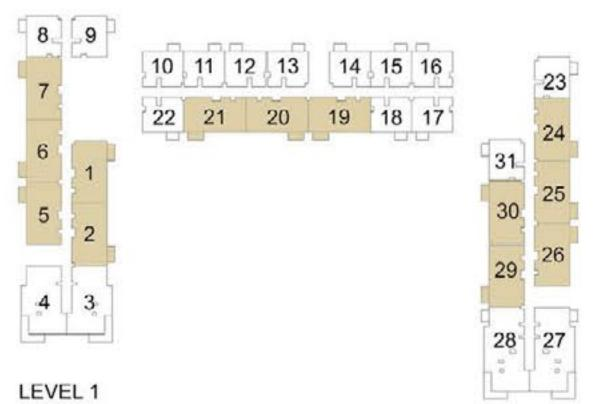
#### 2 BEDROOM APARTMENT 2C - TOWER B

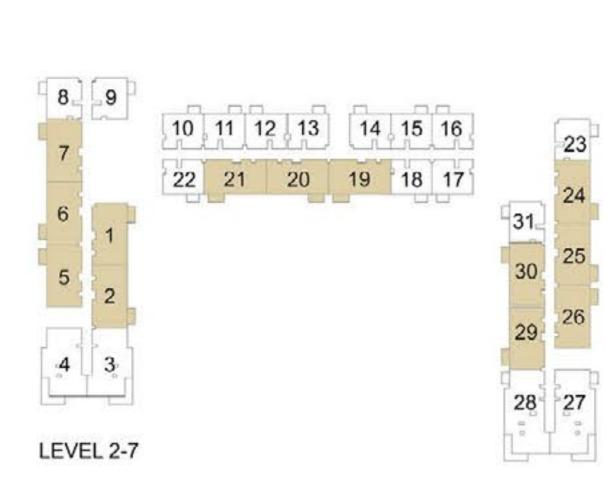


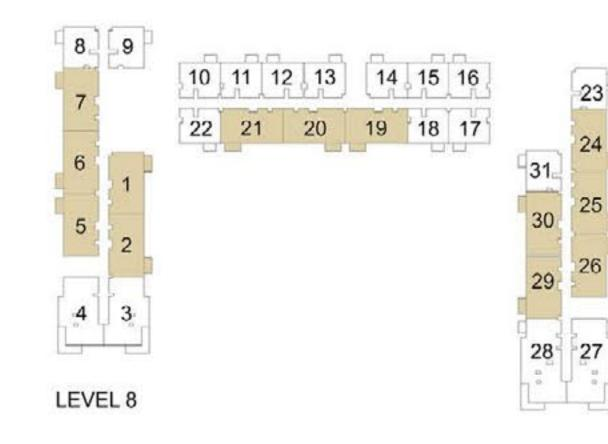
LEVE!	LINUTAGO	UNIT	AREA	BALCON	NY AREA	TOTAL AREA		
LEVEL	UNIT NO	SQM	SQFT.	SQM.	SQFT.	SQM.	SQFT.	
	901	87.62	943.13	5.18	55.76	92.80	998.89	
	902	88.13	948.62	5.18	55.76	93.31	1004.38	
	904	87.77	944.75	5.18	55.76	92.95	1000.51	
	905	87.74	944.43	5.18	55.76	92.92	1000.19	
	906	87.23	938.94	5.18	55.76	92.41	994.70	
	918	87.44	941.20	5.18	55.76	92.62	996.96	
LEVEL 09	919	87.32	939.90	5.18	55.76	92.50	995.66	
	920	87.70	943.99	5.18	55.76	92.88	999.75	
	923	87.60	942.92	5.18	55.76	92.78	998.68	
	924	87.35	940.23	5.18	55.76	92.53	995.99	
	925	88.13	948.62	5.18	55.76	93.31	1004.38	
	928	87.22	938.83	5.18	55.76	92.40	994.59	
	929	87.54	942.27	5.18	55.76	92.72	998.03	
	1001	87.62	943.13	5.18	55.76	92.80	998.89	
	1002	88.13	948.62	5.18	55.76	93.31	1004.38	
	1004	87.77	944.75	5.18	55.76	92.95	1000.51	
	1005	87.74	944.43	5.18	55.76	92.92	1000.19	
	1006	87.23	938.94	5.18	55.76	92.41	994.70	
	1018	87.44	941.20	5.18	55.76	92.62	996.96	
	1019	87.32	939.90	5.18	55.76	92.50	995.66	
	1020	87.70	943.99	5.18	55.76	92.88	999.75	
15751 40	1023	87.60	942.92	5.18	55.76	92.78	998.68	
LEVEL 10	1024	87.35	940.23	5.18	55.76	92.53	995.99	
	1025	88.13	948.62	5.18	55.76	93.31	1004.38	
	1028	87.22	938.83	5.18	55.76	92.40	994.59	
	1029	87.54	942.27	5.18	55.76	92.72	998.03	
	1110	87.44	941.20	5.18	55.76	92.62	996.96	
	1111	87.32	939.90	5.18	55.76	92.50	995.66	
	1112	87.68	943.78	5.18	55.76	92.86	999.54	
151/51 44	1115	87.60	942.92	5.18	55.76	92.78	998.68	
LEVEL 11	1116	87.35	940.23	5.18	55.76	92.53	995.99	
	1117	88.13	948.62	5.18	55.76	93.31	1004.38	
	1120	87.23	938.94	5.18	55.76	92.41	994.70	
	1121	87.54	942.27	5.18	55.76	92.72	998.03	
	1210	87.44	941.20	5.18	55.76	92.62	996.96	
	1211	87.32	939.90	5.18	55.76	92.50	995.66	
	1212	87.68	943.78	5.18	55.76	92.86	999.54	
LEVEL 40	1215	87.60	942.92	5.18	55.76	92.78	998.68	
LEVEL 12	1216	87.35	940.23	5.18	55.76	92.53	995.99	
	1217	88.13	948.62	5.18	55.76	93.31	1004.38	
	1220	87.23	938.94	5.18	55.76	92.41	994.70	
	1221	87.54	942.27	5.18	55.76	92.72	998.03	

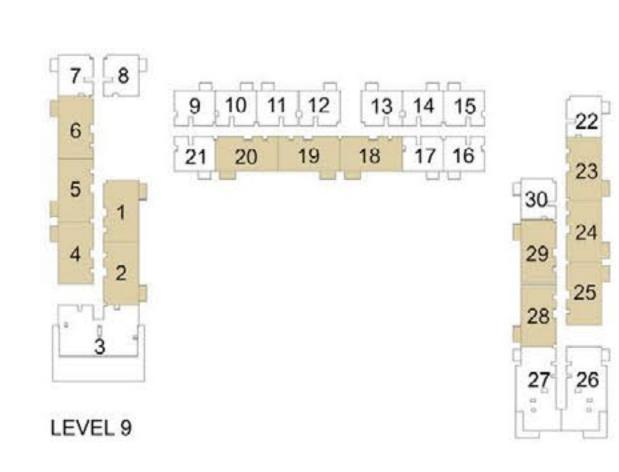


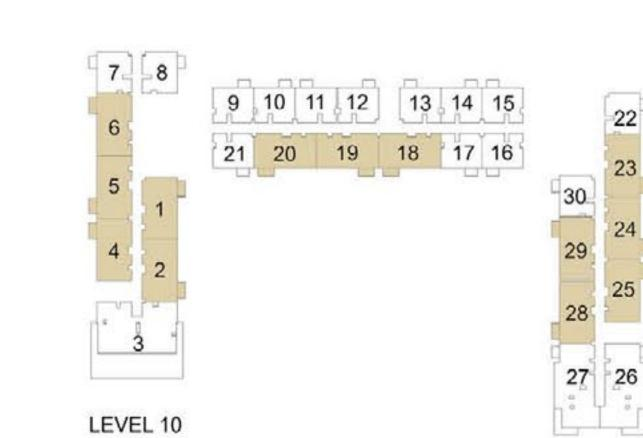


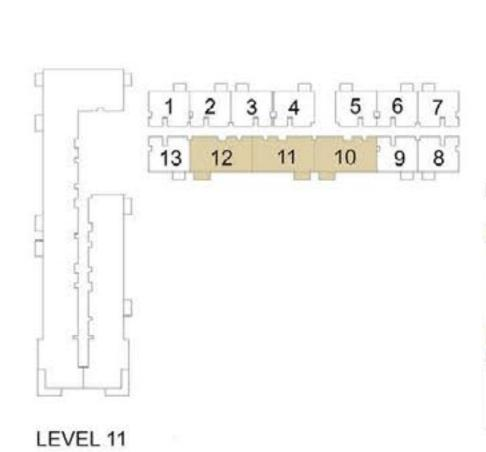


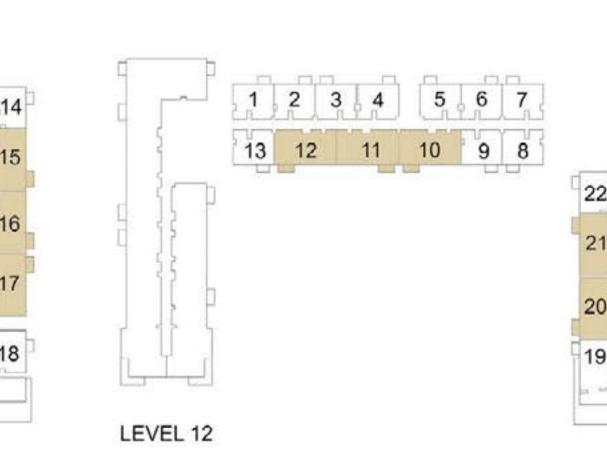












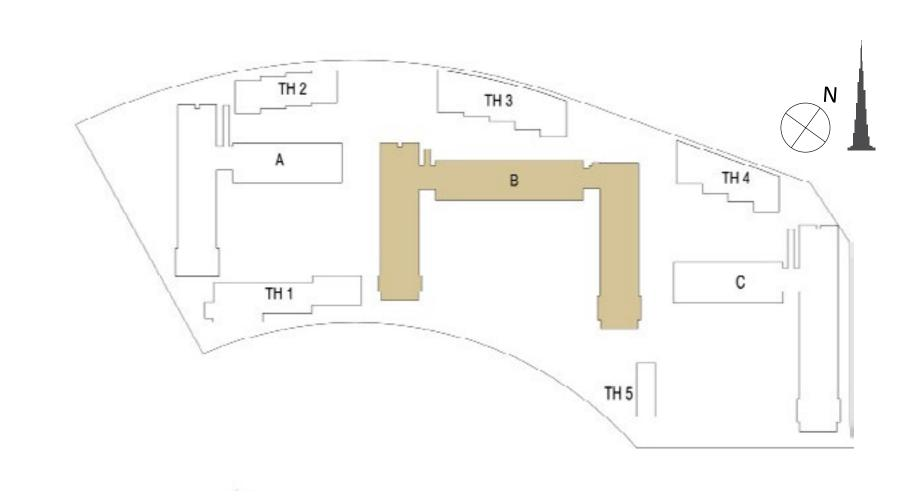


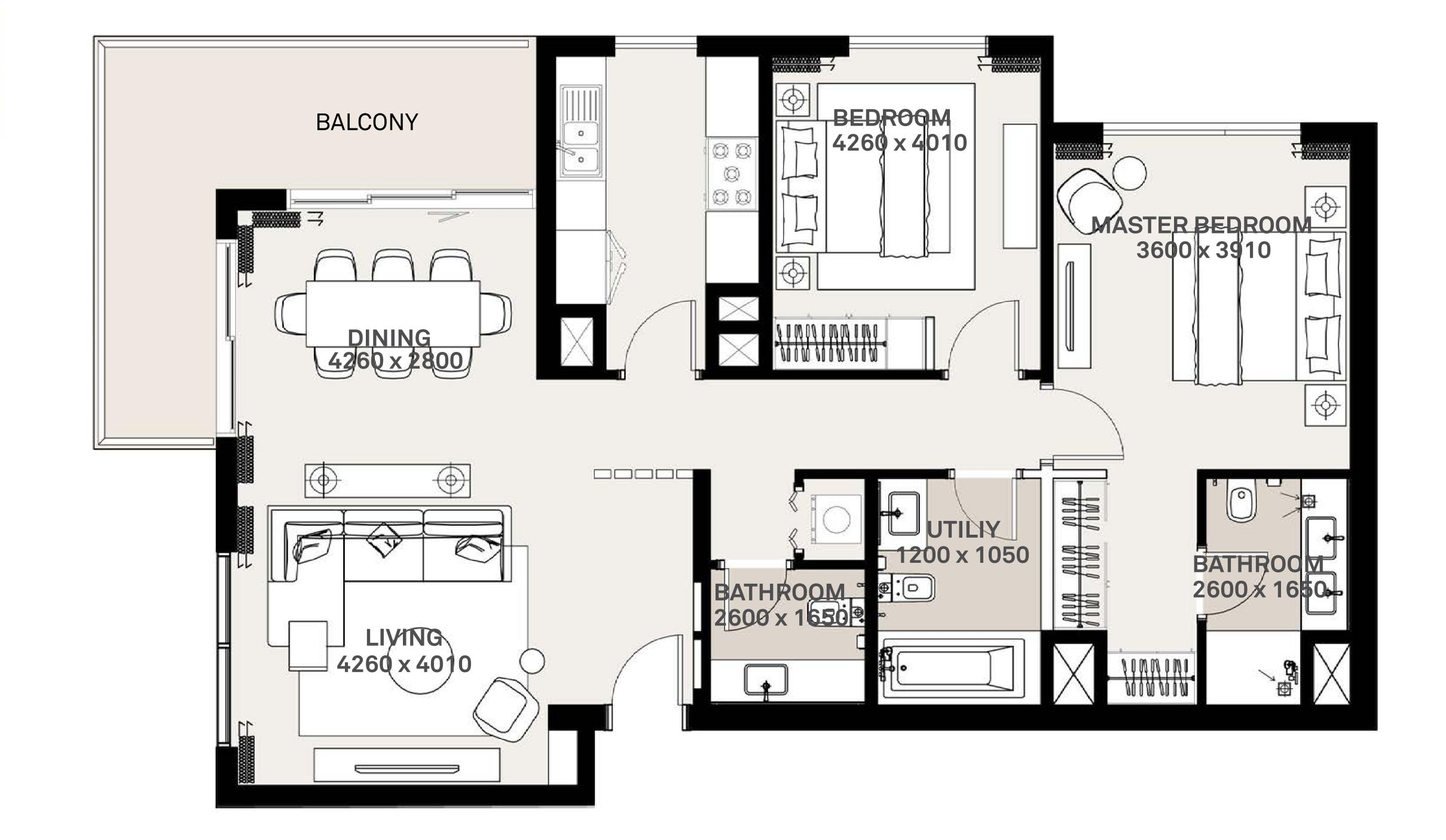


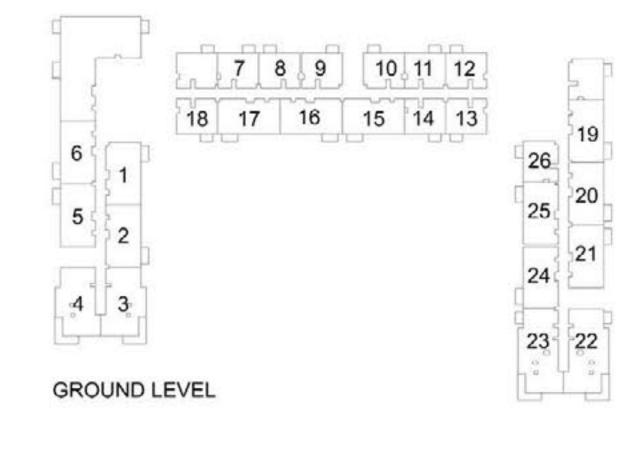
PARK RIDGE TOWER B

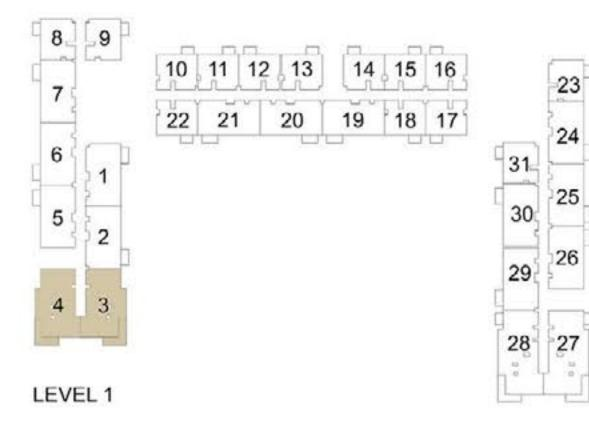
### 2 BEDROOM APARTMENT 2D - TOWER B

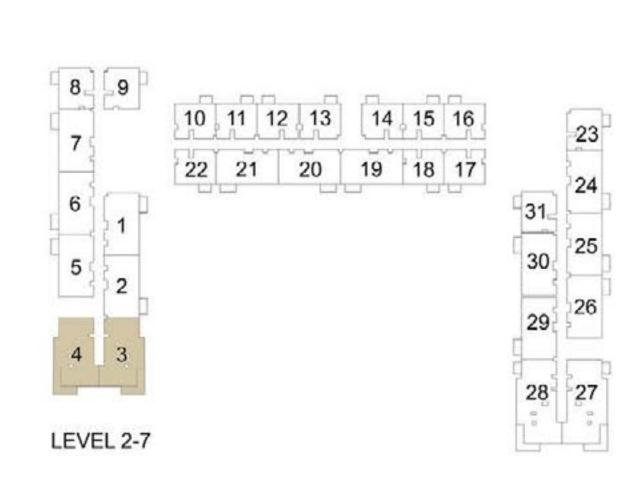
LEVEL	UNIT NO UNIT		AREA	BALCON	BALCONY AREA		. AREA	
LEVEL	ONIT NO	SQM	SQFT.	SQM.	SQFT.	SQM.	SQFT.	
GROUND	TOWER B							
LEVEL 01	103	105.93	1140.22	13.41	144.34	119.34	1284.56	
LEVEL 01	104	105.19	1132.26	13.50	145.31	118.69	1277.57	
LEVEL 02 07	203	105.93	1140.22	13.41	144.34	119.34	1284.56	
LEVEL 02-07	204	105.19	1132.26	13.50	145.31	118.69	1277.57	
LEVEL OR	803	105.93	1140.22	13.41	144.34	119.34	1284.56	
LEVEL 08	804	105.19	1132.26	13.50	145.31	118.69	1277.57	

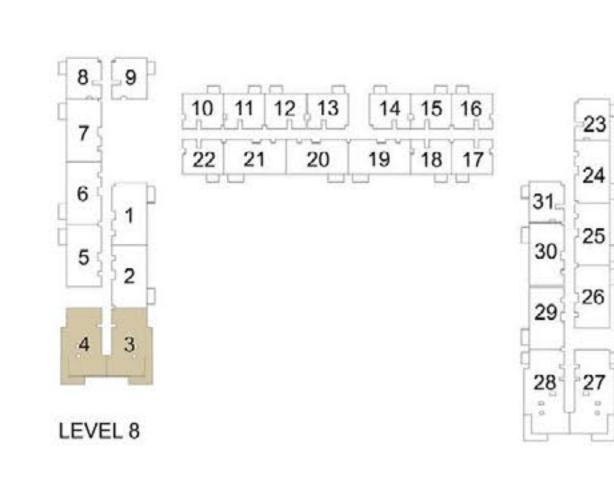


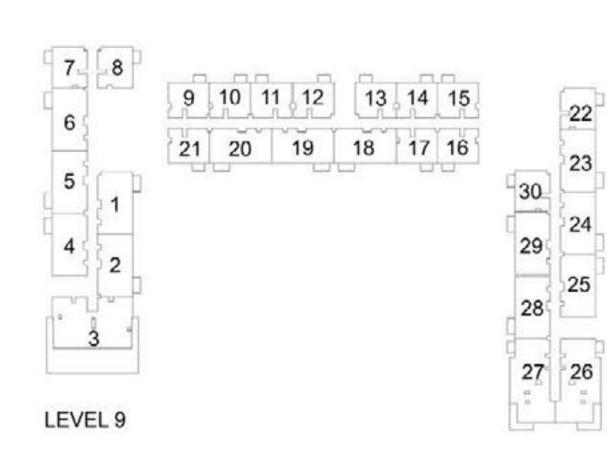


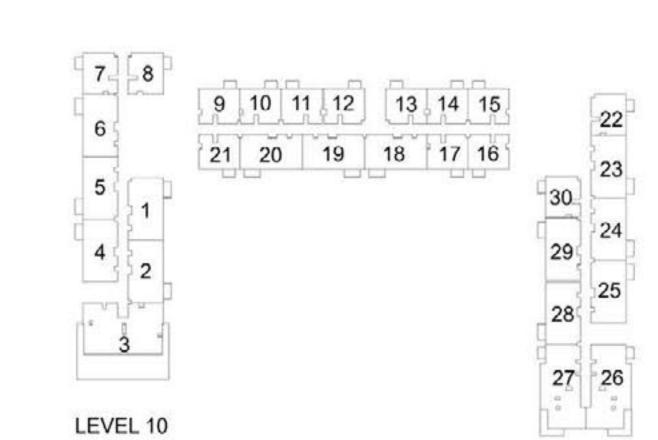


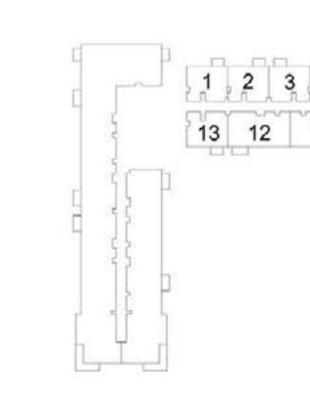




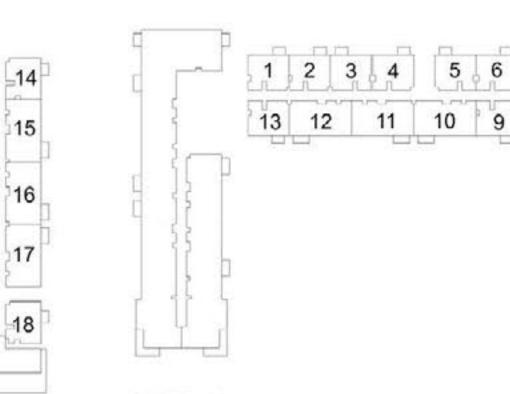


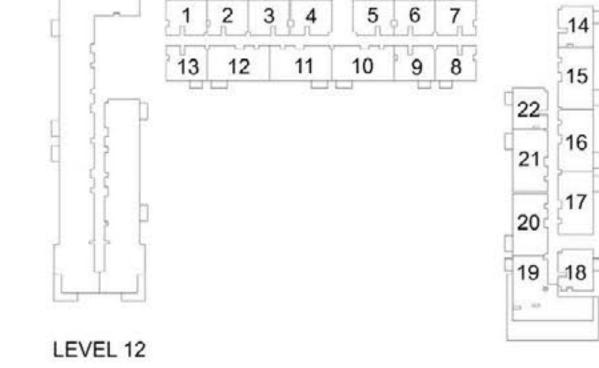


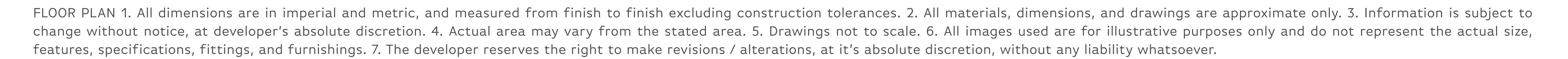




LEVEL 11





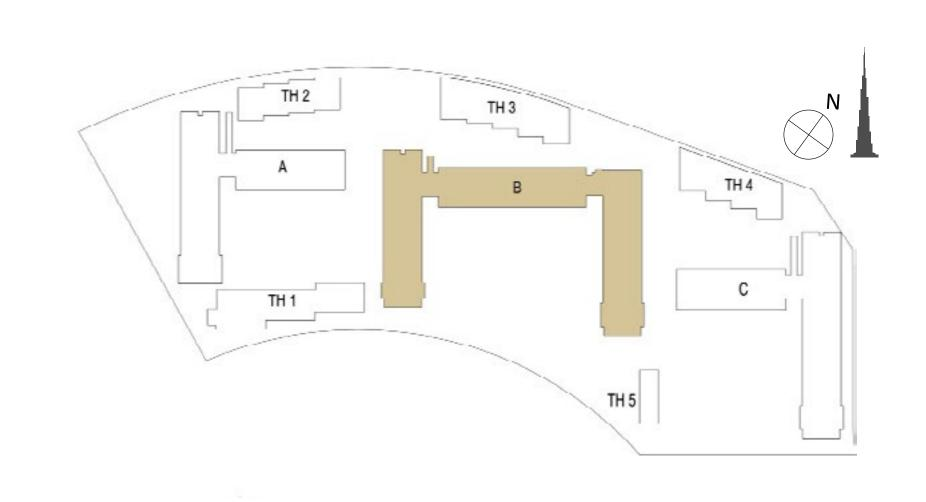


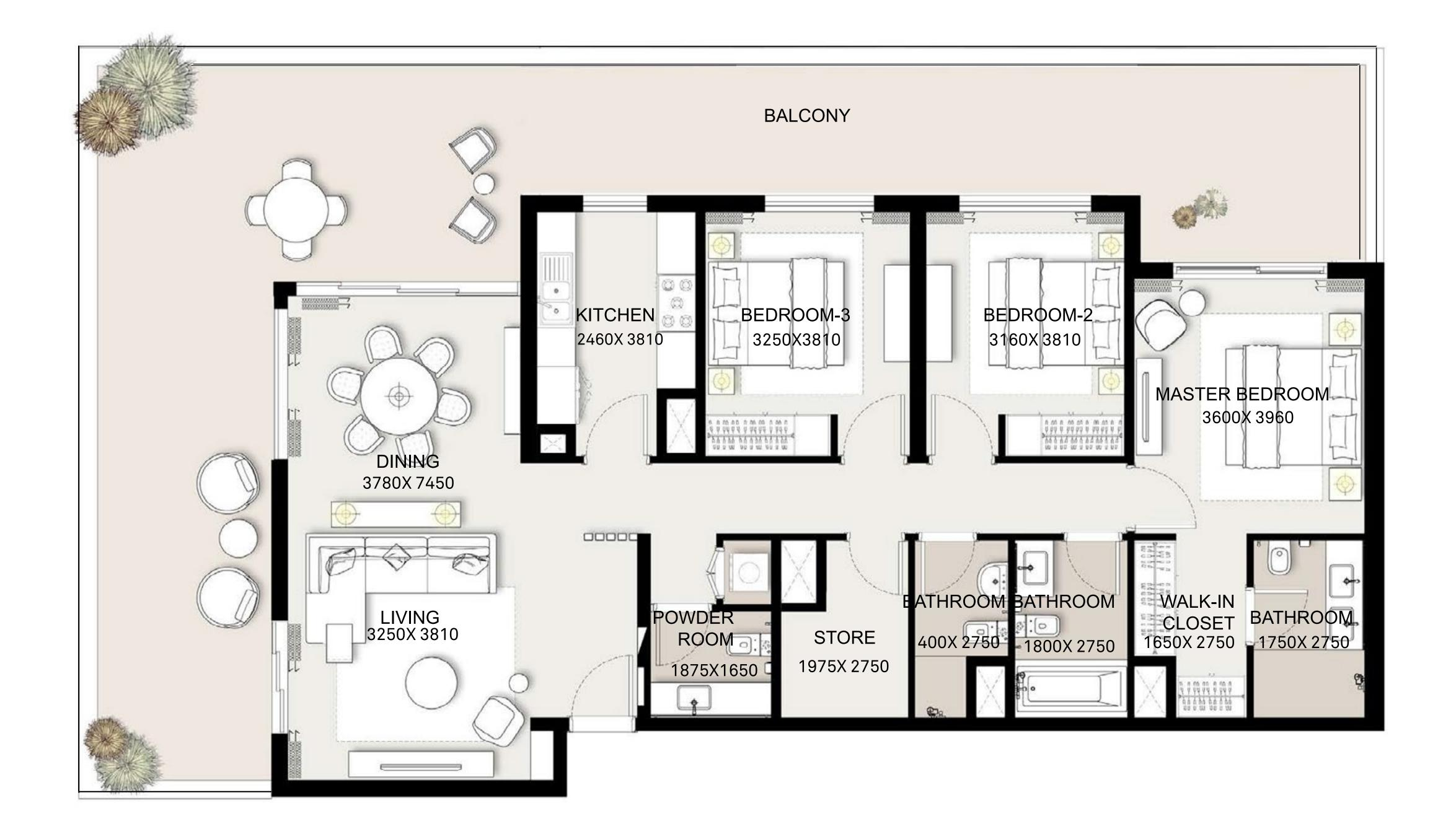


PARK RIDGE TOWER B

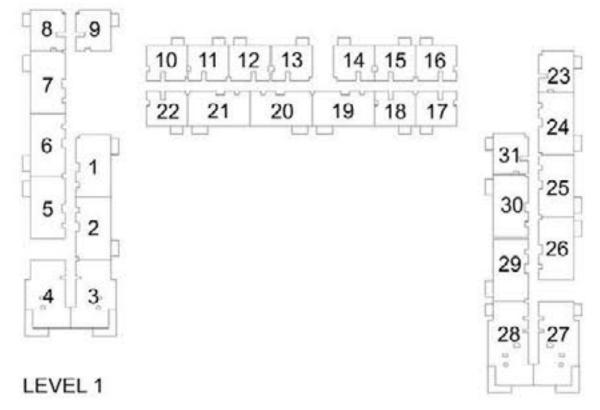
## 3 BEDROOM APARTMENT 3 A - TOWER B

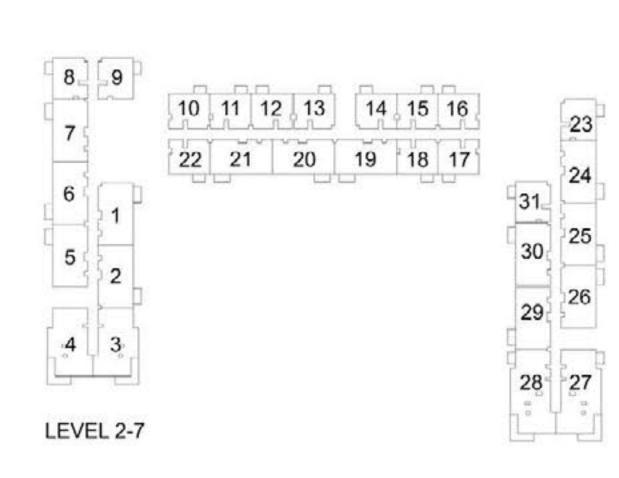
LEVEL	UNIT NO UNIT AREA		AREA	BALCO	NY AREA	TOTAL AREA			
	ONIT NO	SQM	SQFT.	SQM.	SQFT.	SQM.	SQFT.		
	TOWER B								
GROUND	G22	130.39	1403.51	73.54	791.58	203.93	2195.09		
	G23	130.79	1407.81	76.97	828.50	207.76	2236.31		

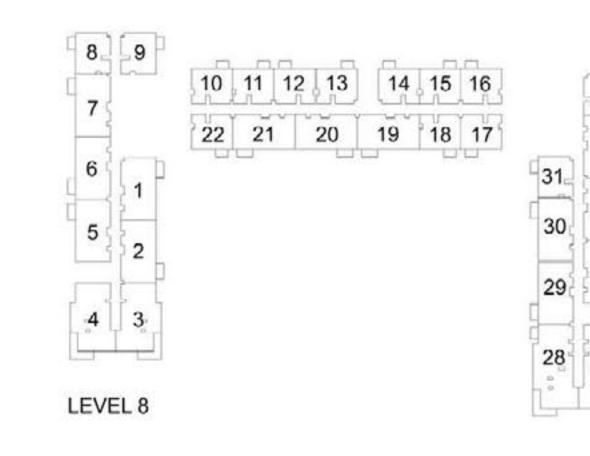


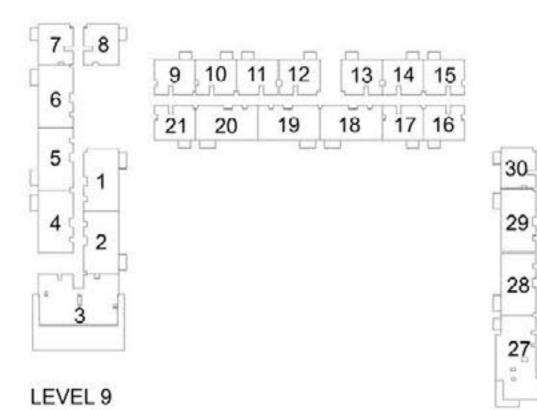





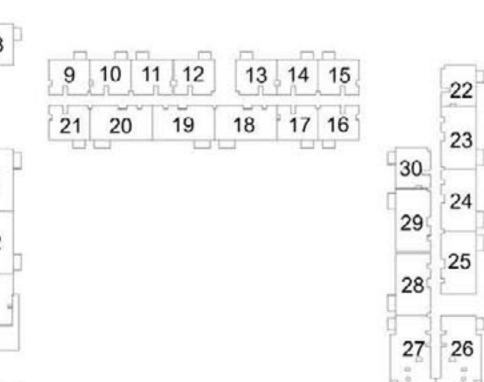


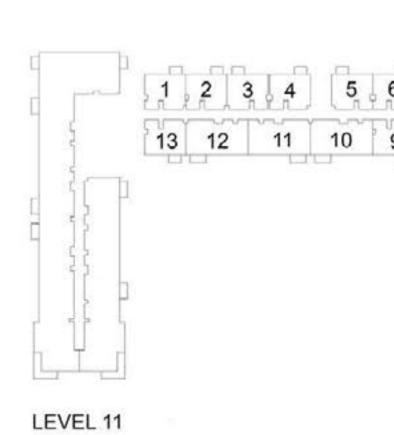


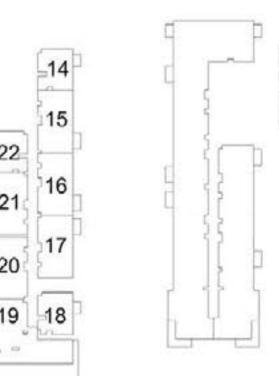


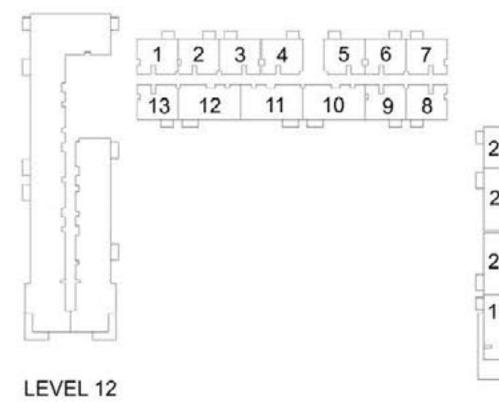


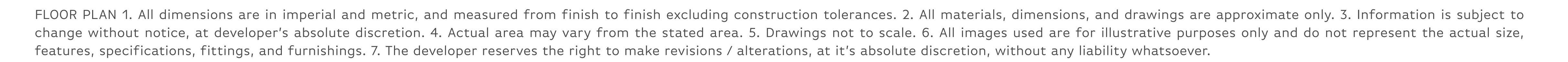










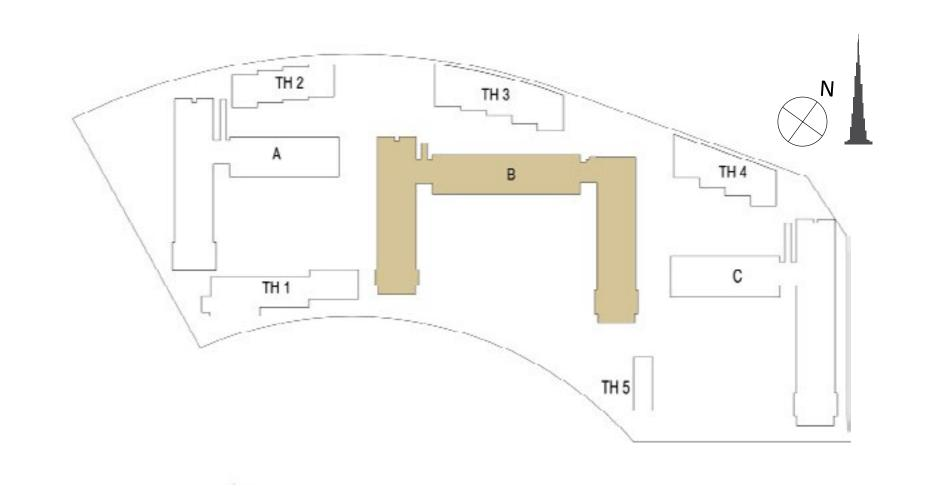


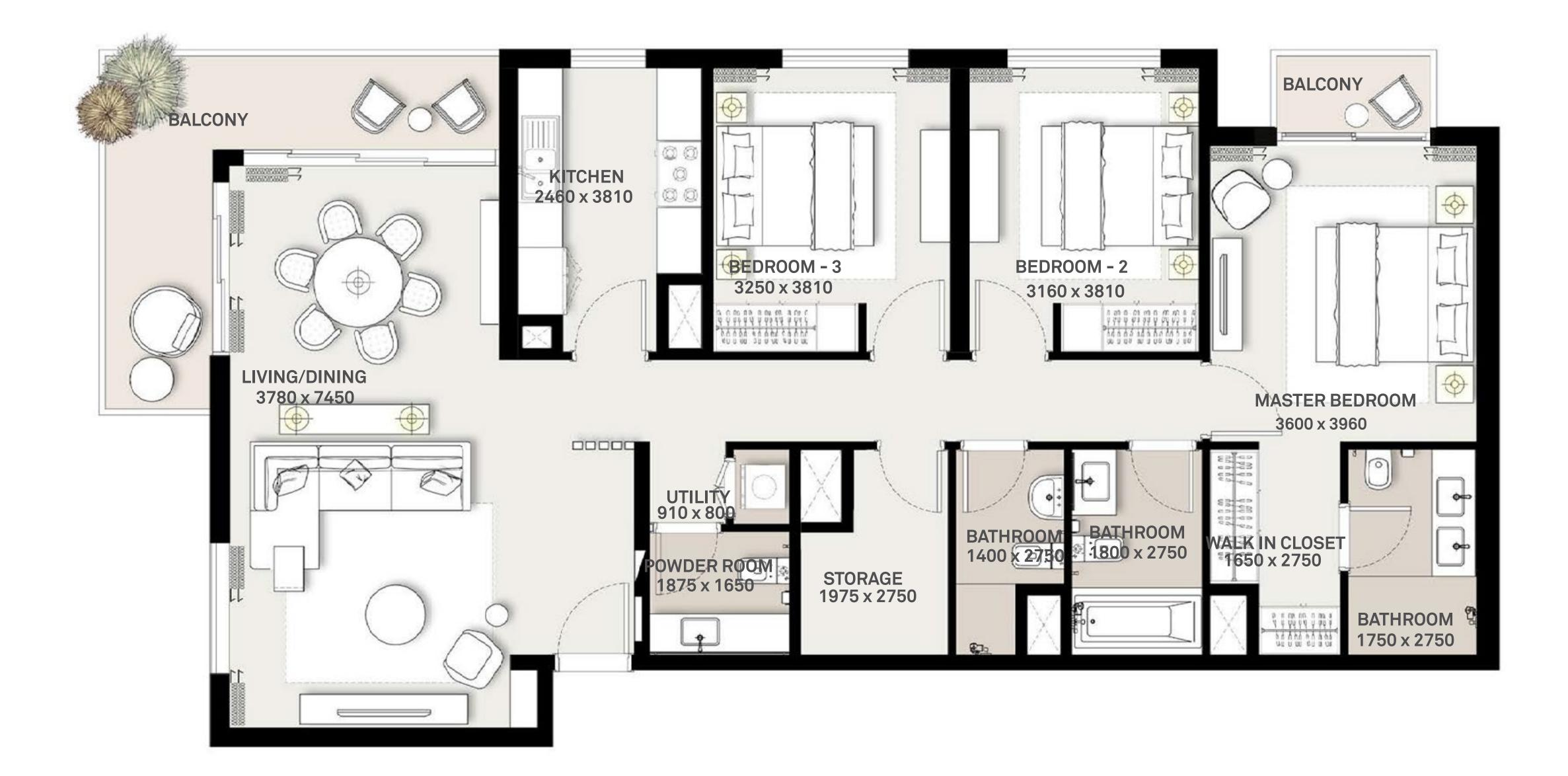


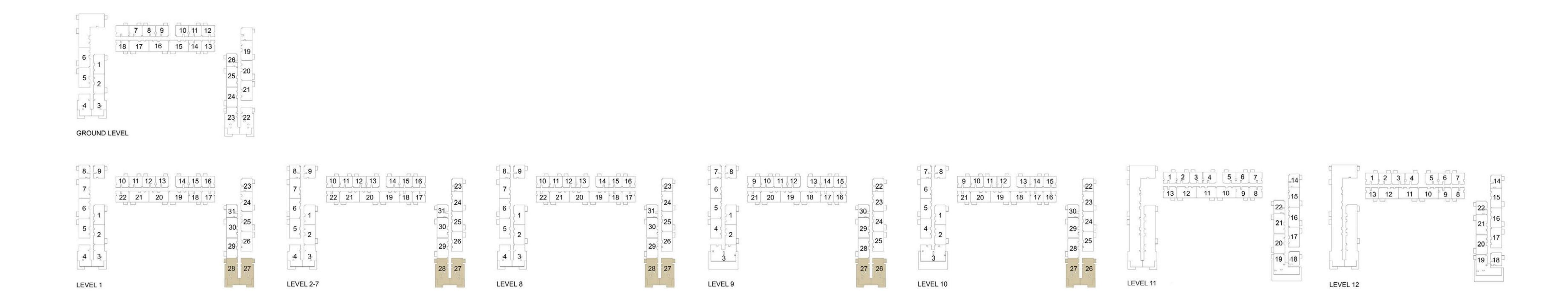
PARK RIDGE TOWER B

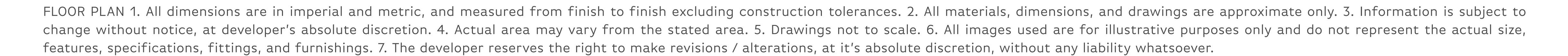
# 3 BEDROOM APARTMENT 3 B - TOWER B

		LIBUT	ADEA	DALCON	IV ADEA	TOTAL AREA	
LEVEL	UNIT NO	UNII	AREA	BALCON	IY AREA	IOIAL	AKEA
LLVLL	ONIT NO	SQM	SQFT.	SQM.	SQFT.	SQM.	SQFT.
			TOW	ER B			
LEVEL 01	127	130.39	1403.51	16.72	179.97	147.11	1583.48
LEVEL 01	128	130.79	1407.81	16.72	179.97	147.51	1587.78
LEVEL 02 07	227	130.39	1403.51	16.72	179.97	147.11	1583.48
LEVEL 02-07	228	130.79	1407.81	16.72	179.97	147.51	1587.78
LEVEL 08	827	130.39	1403.51	16.72	179.97	147.11	1583.48
LEVEL 00	828	130.79	1407.81	16.72	179.97	147.51	1587.78
LEVEL 09	926	130.39	1403.51	16.72	179.97	147.11	1583.48
LEVEL 09	927	130.79	1407.81	16.72	179.97	147.51	1587.78
LEVEL 10	1026	130.39	1403.51	16.72	179.97	147.11	1583.48
LEVEL 10	1027	130.79	1407.81	16.72	179.97	147.51	1587.78







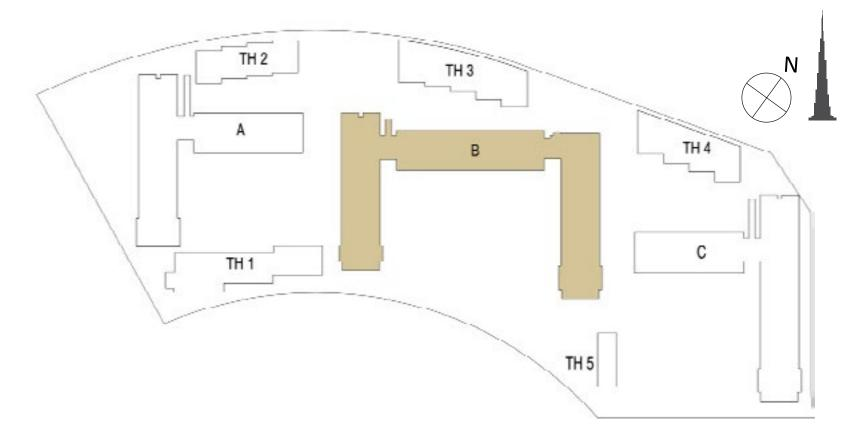


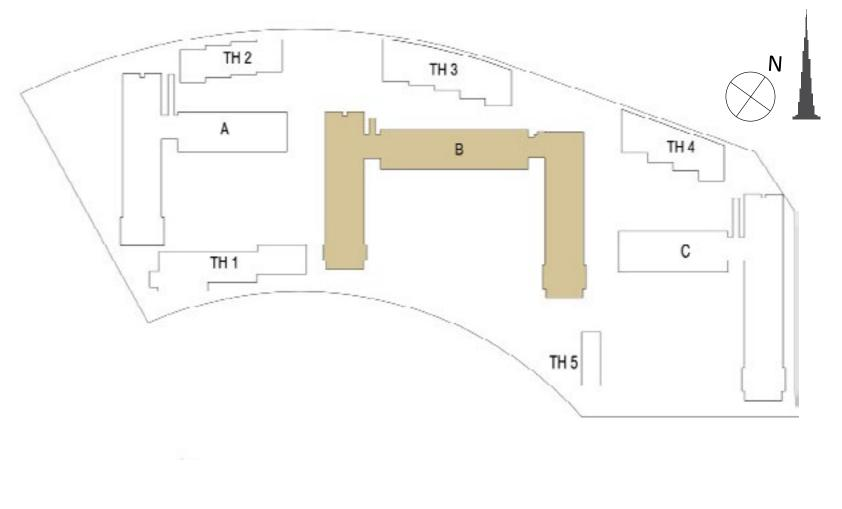


PARK RIDGE TOWER B

### 3 BEDROOM APARTMENT 3D - TOWER B

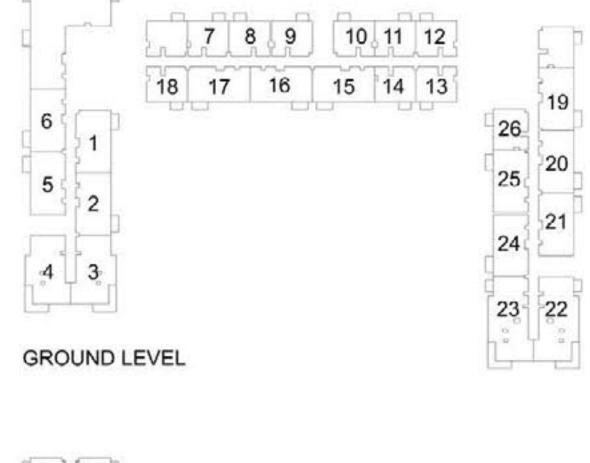
LEVEL	UNIT NO	UNIT AREA		BALCONY AREA		TOTAL AREA			
		SQM	SQFT.	SQM.	SQFT.	SQM.	SQFT.		
	TOWER B								
LEVEL 11	1119	140.15	1508.56	95.38	1026.66	235.53	2535.22		

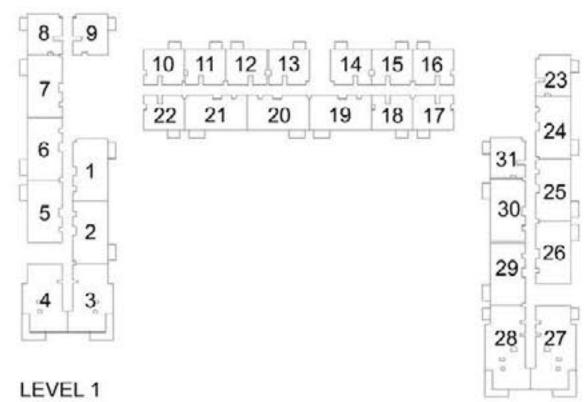


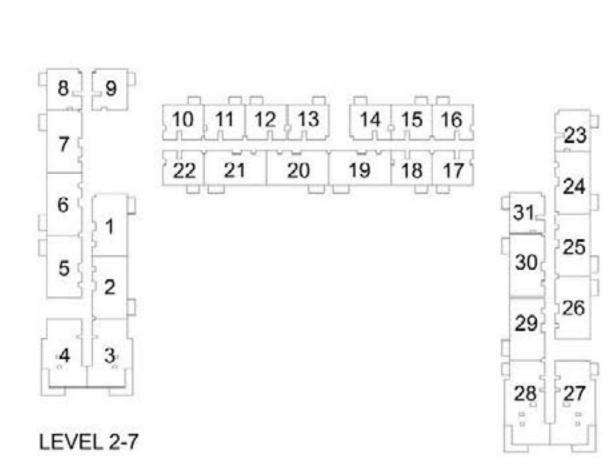


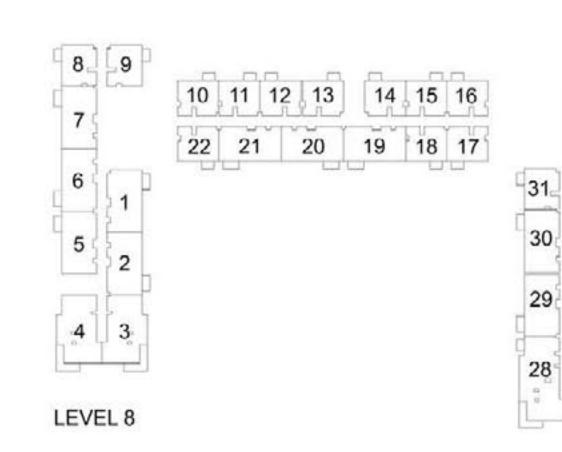


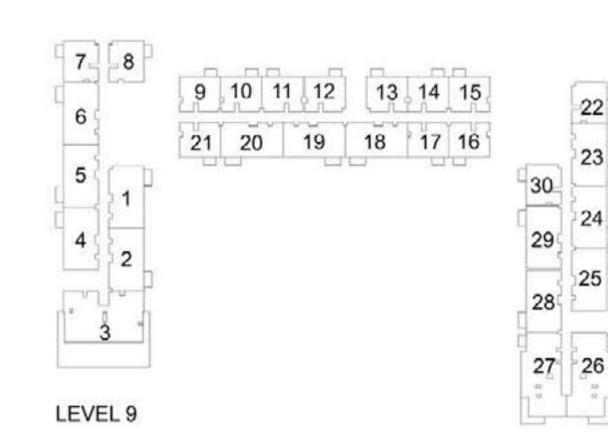
**TERRACE** 

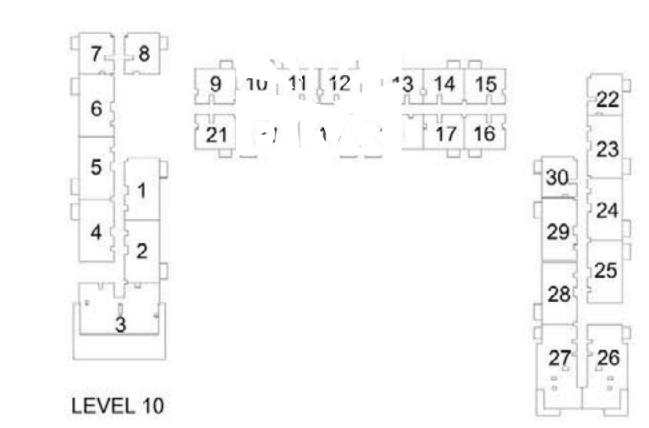


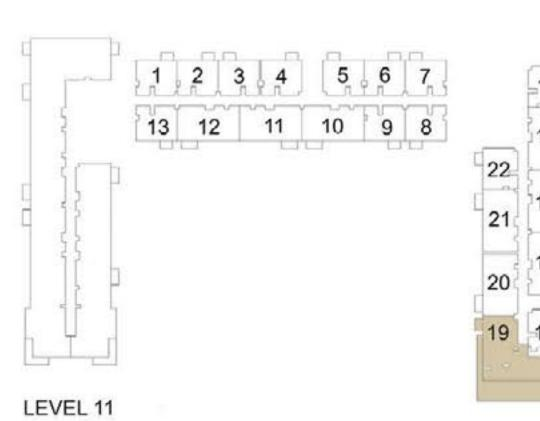


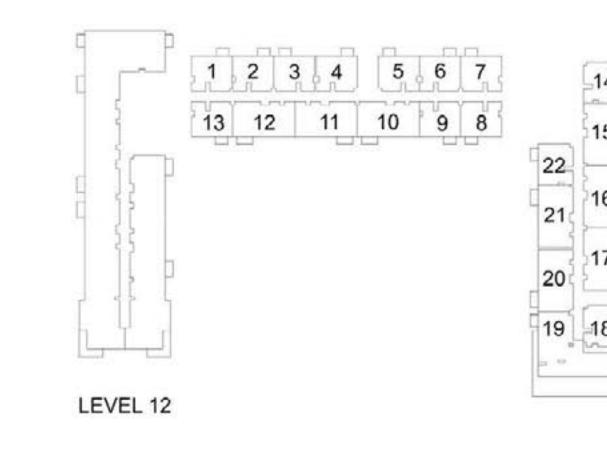


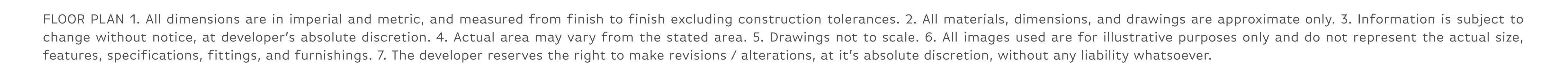










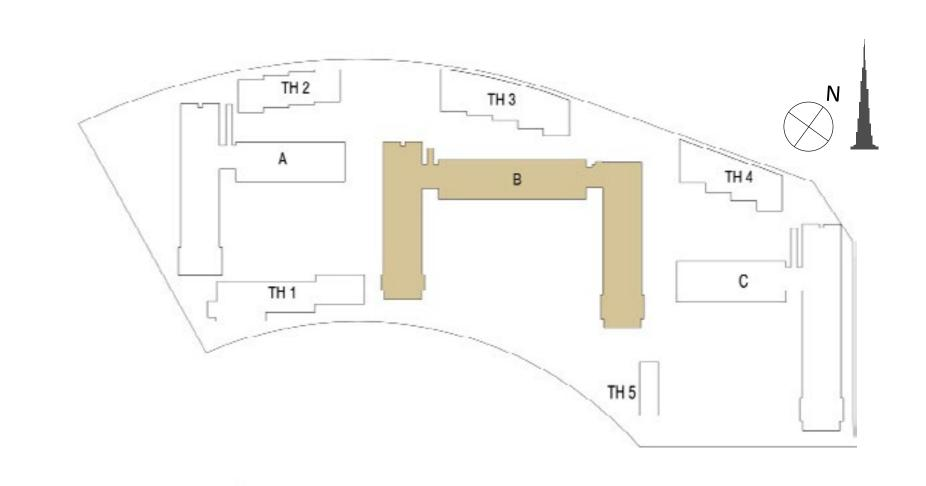




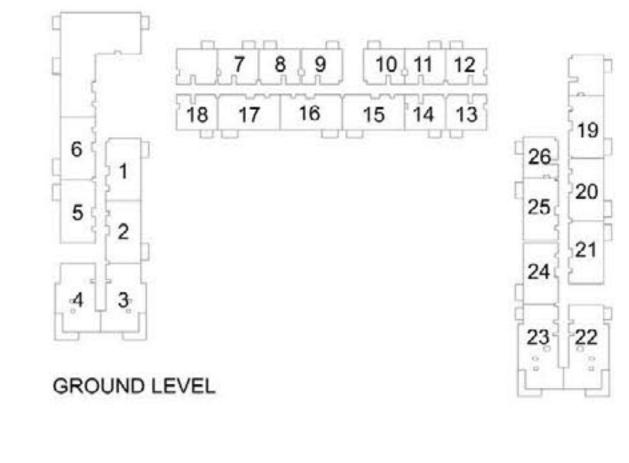
PARK RIDGE TOWER B

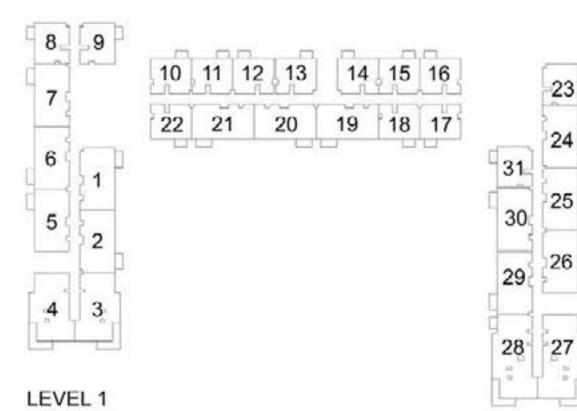
# 3 BEDROOM APARTMENT 3 E - TOWER B

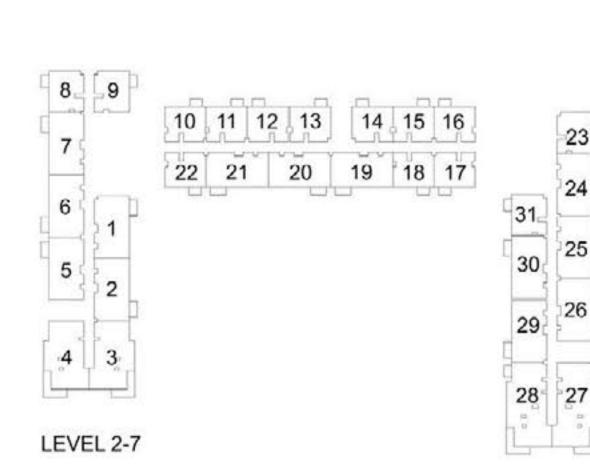
LEVEL	UNIT NO	UNIT AREA		BALCONY AREA		TOTAL AREA			
		SQM	SQFT.	SQM.	SQFT.	SQM.	SQFT.		
	TOWER B								
LEVEL 12	1219	139.88	1505.66	68.38	736.04	208.26	2241.70		

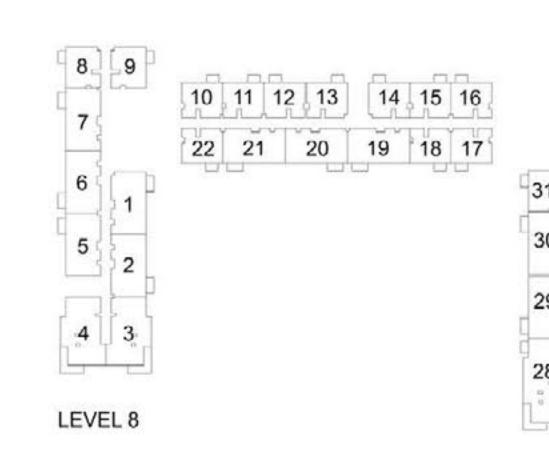


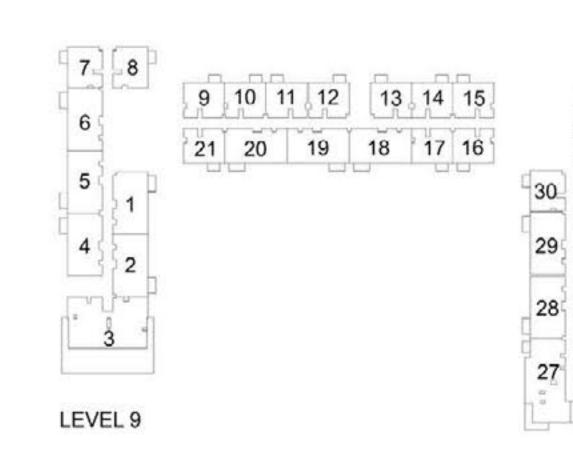


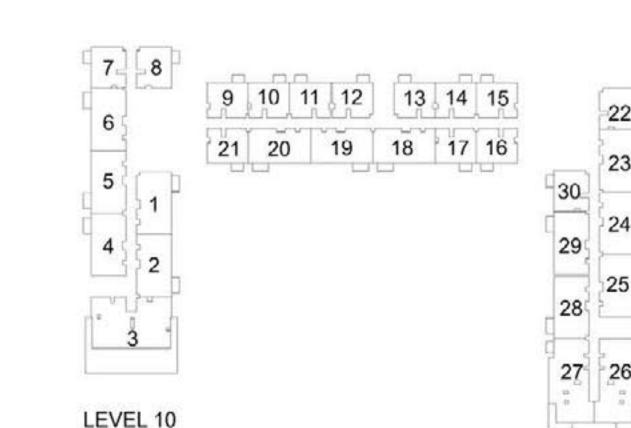


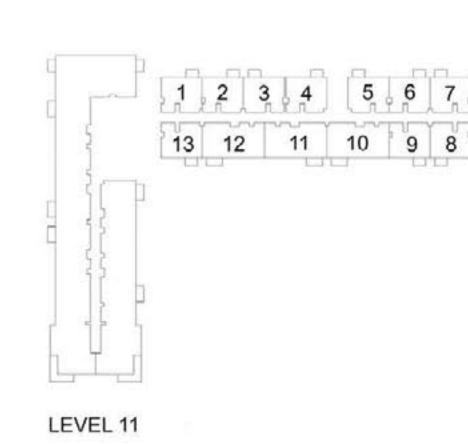


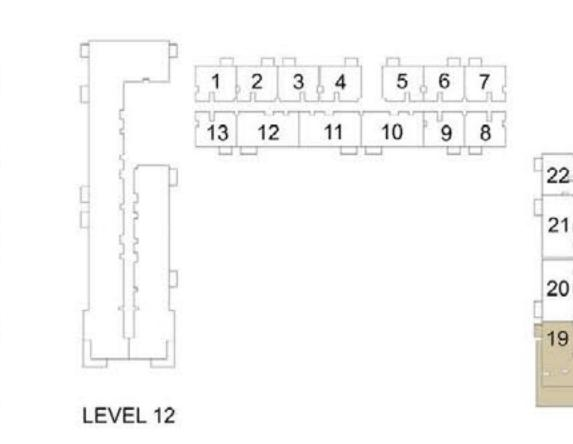


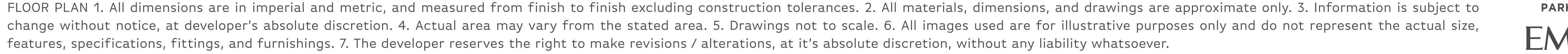












For more information on GREEN SQUARE in DUBAI HILLS ESTATE, please call 800 36227 (UAE) / +971 4 366 1688 (International) or talk to our Property Advisor directly at +971 4888 8844 from 9AM to 7PM (GST), Sunday to Thursday.

Visit our online sales centre at emaar.com or any of our Sales Centres across the UAE.

#### DUBAI

Emaar Sales Centre | Downtown Dubai 9:30AM to 10PM, Saturday – Friday

Dubai Hills Estate Sales Pavilion | Umm Suqeim Road
Dubai Creek Harbour Sales Pavilion | Ras Al Khor
From 9:30AM to 7PM, Saturday to Thursday
From 2PM to 7PM, Friday

#### ABU DHABI

Emaar Sales Centre | Al Nahda Tower, Ground Floor, 4th Street, Corniche, Al Muroor Road From 9:30AM to 7PM, Saturday to Thursday

PARK RIDGE BY

